## **DHS.gov Web Performance Metrics**



#### **Total Visits**

4,333,762

% of Total: 100.00% (4,333,762)

ww

#### Avg. Visit Duration

00:01:29

Avg for View: 00:01:29 (0.00%)



#### Pageviews

8,069,303

% of Total: 100.00% (8,069,303)



#### **Unique Visitors**

2,324,631

% of Total: 100.00% (2,324,631)

m

#### Avg. Pages / Visit

1.86

Avg for View: 1.86 (0.00%)

# \_\_\_\_

#### Avg. Time on Page

### 00:01:43

Avg for View: 00:01:43 (0.00%)



#### **Bounce Rate**

65.05%

Avg for View: 65.05% (0.00%)

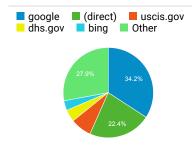
#### Top Pages

Page Title	Pageviews	Bounce Rate
Executive Orders on Protecting the Homeland   Homeland Security	218,225	44.12%
News   Homeland Security	164,775	39.77%
Current Status of States/Territorie s   Homeland Security	113,731	29.12%
Press Releases   Homeland Securi ty	101,943	53.18%
REAL ID Enforcement in Brief   Ho meland Security	93,754	26.72%
Foster Child   Homeland Security	78,674	86.22%
Blue Campaign   Homeland Securi ty	71,823	71.37%
Search Job Postings   Homeland Security	63,449	16.78%
Statement on Countries Currently Suspended from Travel to the Unit ed States   Homeland Security	56,104	92.09%
Topics   Homeland Security	52,586	56.29%

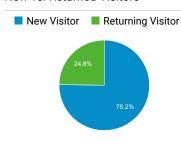
#### Visits by Social Network

Social Network	Sessions
Facebook	82,681
Twitter	22,995
Blogger	7,515
reddit	3,407
TripAdvisor	1,628
Weebly	1,579
LinkedIn	716
YouTube	514
Quora	402
Stack Exchange	283

#### Visits by Source



#### New vs. Returned Visitors



## **DHS.gov Search Web Performance Metrics**



#### Visits to DHS.gov

## 4,333,762

% of Total: 100.00% (4,333,762)



#### **Total Internal Searches**

132,763

% of Total: 100.00% (132,763)



#### Total External Searches (Google)

#### 868,291

% of Total: 20.04% (4,333,762)



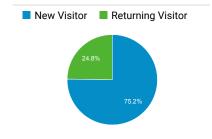
#### Top Internal Searches by Search Term

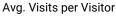
Search Term	Total Unique Searches
careers	1,204
jobs opportunities	731
case status	661
esta	600
citizenship application	580
forms	564
immigration	542
jobs	523
global entry application	519
daca	513

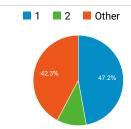
#### Top External Searches (Google - as reported)

Keyword	Sessions
us passport application	1,751
سكس	1,337
children sex videos	832
child sex videos	773
child sex video	740
children sex video	579
homeland security jobs	539
passport	448
us passport	365
human trafficking	306

#### New vs. Returned Visitors







Time Period: 02/1/2017 -02/28/2017

# **Voice of the Customers**

#### Feedback:

- The major customer issues to improve on the DHS.gov site include making content easier to find, label pages and navigation to help customers find relevant content quickly and easily.
- Other items to improve on the DHS.gov site include simplifying links and navigation choices, making navigation more intuitive, and remediating broken links.

Comp	loto	lict av	ailah	الداما	non	roal	oct
COHID	iete	แรเสง	/allab	ie ui	ווטט	reau	iest

\* Source: surveymonkey.com

#### **Final Recommendations:**

We continue to review and work on recommendations from DHS.gov metrics reports. The DHS.gov Web Team documents and analyzes the success of improvements through metrics in addition to emerging technologies, recommendations and actions.

#### **Recommendations:**

• **Difficulty Finding Content, Feeling Lost and Mislabeled Links:** The DHS.gov Web Team continues to implement more left navigation throughout site and restructure content and hyperlinks to promote a more productive, user-friendly experience.

#### **Actions Taken:**

- In an effort to address long-standing customer concerns and issues with DHS.gov, we launched a redesigned DHS.gov at the beginning of June 2016. Some of the specific differences you'll see are:
- 1. Compatibility for both desktop computers and mobile devices (phones and tablets)
- 2. Cleaner, easier-to-read site format and presentation
- 3. Faster and more accurate site navigation using our internal search function and external search engines (like Google and Bing)

Throughout the course of this effort, we updated more than 9,000 pages to simplify how information is presented to the user. Each page now features easy-to-read type and a clear introduction, so you can quickly determine if you are on the right page. We also built in collapsing sections so that longer pages of content can be quickly skimmed for relevant information, and fixed over 1,350 broken links and over 4,330 misspellings across the site.

The new DHS.gov is also fully accessible, reinforcing the Department's commitment to meet or exceed federal Section 508 compliance standards.

Finally, we introduced new tools like updated slideshows and image carousels, which highlight new

Time Period: 0 2 /1/2017 –02/28/2017

information and announcements from the Department.

Increase Visibility: We continue to update our Frequently Requested Pages area to
our web site each month according to our web metrics analysis. We also continue
to add both internal and external links to our rotational banners, blogs and
multimedia to help our readers find content quickly and easily.

Time Period: 02/01/2017- 02/28/2017

How would you rate your overall experience today?			66.94
Answer Choices	Responses	Points	Score
<ul> <li>Outstanding</li> </ul>	754	100	75400
Above Average	964	75	72300
<ul> <li>Average</li> </ul>	827	50	4135
Below Average	163	25	407
■ Poor	177	0	(
Total	2885		19312
Were you able to complete the purpose of your visit?			65.03
Answer Choices	Responses	Points	Scor
• Yes	1876	100	18760
• No	1009	0	
Total	2885		18760
Would you still return to this website if you could get this			88.70
information or service from another source?			
Answer Choices	Responses	Points	Scor
• Yes	2559	100	25590
• No	326	0	
Total	2885		25590
Will you recommend this website to a friend or colleague?			83.08
Answer Choices	Responses	Points	Scor
• Yes	2397	100	23970
• No	488	0	
Total	2885		23970
Please describe your experience finding your way around			68.23
(navigating) DHS.gov today.			
NOTE: Excludes "Other" responses			
Answer Choices	Responses	Points	Scor
Encountered no difficulties	1832	100	18320
Had technical difficulties (e.g. error messages, broken links)	73	0	10020
Links did not take me where I expected	177	0	
Links / labels are difficult to understand, they are not intuitive	80	0	
<ul> <li>Navigated to general area but couldn't find the specific content needed</li> </ul>	399	0	
Too many links or navigational choices	61	0	
Would often feel lost, not know where I was	64	0	
Total	2686		18320
How was your experience using our site search?			56.74
NOTE: Excludes "Did not use search" and "Other" responses			
Answer Choices	Responses	Points	Scor
Encountered no difficulties	774	100	7740
<ul> <li>I was not sure what words to use in my search</li> </ul>	118	0	
Results were not helpful	218	0	
<ul> <li>Results were not relevant to my search terms or needs</li> </ul>	112	0	
<ul> <li>Results were too similar / redundant</li> </ul>	31	0	
<ul> <li>Returned not enough or no results</li> </ul>	87	0	
<ul> <li>Returned too many results</li> </ul>	24	0	
Total	1364		7740

Time Period: 02/01/2017- 02/28/2017

## **Demographic Information**

## What Information were you looking for today?

Answer Choices	Responses	Percentage
Border management	254	8.80%
Contact information	137	4.75%
Contracting opportunities	37	1.28%
<ul> <li>Cybersecurity</li> </ul>	136	4.71%
Disaster assistance	53	1.84%
Email, RSS feeds, or subscription services	20	0.69%
Forms or publications	170	5.89%
Human trafficking	124	4.30%
Immigration and citizenship	455	15.77%
<ul> <li>Information about DHS (leadership, history, etc.)</li> </ul>	165	5.72%
<ul> <li>Jobs / career information</li> </ul>	322	11.16%
Law enforcement	119	4.12%
• News	215	7.45%
<ul> <li>Photographs</li> </ul>	7	0.24%
Small business resources	20	0.69%
Training	125	4.33%
• Travel	507	17.57%
• Videos	19	0.66%
Total	2885	100%

# If you weren't able to complete your visit, please select the option that best describes your difficulty.

Answer Choices	Responses	Percentage
Bad link	35	3.19%
<ul> <li>Content wasn't easy to understand</li> </ul>	110	10.02%
<ul> <li>Could not find what I was looking for</li> </ul>	591	53.83%
Error on page	29	2.64%
Multimedia / technical problem	22	2.00%
Outdated information	35	3.19%
Other	276	25.14%
Total	1098	100%

## Which of the following best describes you?

Answer Choices	Responses	Percentage
Business representative	244	8.46%
Educator	212	7.35%
Federal government employee	212	7.35%
First responder / law enforcement official	116	4.02%
Government contractor	80	2.77%
International visitor	51	1.77%
<ul> <li>Job seeker</li> </ul>	222	7.69%
Media representative	23	0.80%
Non-profit staff or volunteer	105	3.64%
Seeking citizenship or immigration information	167	5.79%
State, tribal, territorial or local government representative	44	1.53%
Student	380	13.17%
Traveler (domestic or international)	404	14.00%
Other	625	21.66%
Total	2885	100%