Analytics DHS.gov

DHS.gov Web Performance Metrics

All Users 100.00% Sessions

Top Pages

2,220,244 % of Total: 100.00% (2,220,244)	~~~~
Avg. Visit Duration	
00:01:26 Avg for View: 00:01:26 (0.00%)	~~~~~

Pageviews

Total Visits

3,907,661 % of Total: **100.00%** (**3,907,661**)

Unique Visitors

1,706,730 % of Total: **100.00%** (1,706,730)

Avg. Pages / Visit

1.76 Avg for View: **1.76 (0.00%)** -----

1

00:01:53 Avg for View: **00:01:53** (0.00%)

Bounce Rate

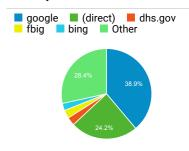
66.39% Avg for View: 66.39% (0.00%)

Page Title	Pageviews	Bounce Rate
REAL ID Homeland Security	375,019	76.51%
REAL ID FAQs Homeland Security	95,812	79.50%
Website Privacy Policy Homeland Security	60,079	61.42%
Blue Campaign Newsletters Hom eland Security	39,048	83.61%
DHS Announces Extension of REA L ID Full Enforcement Deadline H omeland Security	38,763	84.84%
Indicators of Human Trafficking Homeland Security	37,533	93.45%
What Is Human Trafficking? Hom eland Security	37,219	81.53%
Coronavirus (COVID-19) Homelan d Security	36,974	43.31%
Redirection page Homeland Secu rity	36,286	84.71%
Immigration Data and Statistics H omeland Security	31,281	46.68%

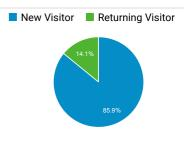
Visits by Social Network

Social Network	Sessions
Facebook	28,684
Twitter	12,354
Quora	3,683
reddit	3,485
LinkedIn	3,462
YouTube	454
Blogger	282
Instagram	117
TripAdvisor	97
Fark	96

Visits by Source



New vs. Returned Visitors



DHS.gov Search Performance Metrics

Apr 1, 2021 - Apr 30, 2021

All Users 100.00% Sessions

Visits to DHS.gov

% of Total: 100.00% (2,220,244)

Total Internal Searches

% of Total: 100.00% (67,081)

% of Total: 32.67% (2,220,244)

Total External Searches (Google)

2,220,244

67,081

725,434

Top Internal Searches by Search Term

Search Term

global entry

jobs

careers

real id

r

Jobs

passport

Global entry

forms

Travel

active shoote

Total Unique

Searches

1,107

420

390

367

326

256

251

245

181

181

Organic Searches

0

0

0

0

6

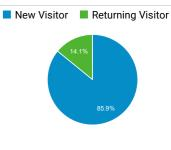
0

0

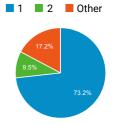
0 0

0

New vs. Returned Visitors



Avg. Visits per Visitor



Top External Searches (Google - as reported)

Page Title	Sessions
REAL ID Homeland Security	98,993
Blue Campaign Newsletters Homelan d Security	28,635
What Is Human Trafficking? Homelan d Security	25,972
REAL ID FAQs Homeland Security	24,288
Learn What I Can Bring on the Plane H omeland Security	15,827
Apply for a U.S. Passport Homeland S ecurity	15,133
Immigration Data and Statistics Home land Security	13,881
12 Months Remaining Until Full REAL I D Enforcement Deadline Homeland Se curity	12,220
DHS Statement on Equal Access to CO VID-19 Vaccines and Vaccine Distributi on Sites Homeland Security	11,643
Homeland Security Careers Homeland Security	11,311

© 2021 Google

DHS.gov Customer Satisfaction Survey

Time Period: 04/01/2021- 04/30/2021

Overall Customer Satisfaction Score

How would you rate your overall experience today? 64.17 **Answer Choices** Points Responses 100 Outstanding 535 53500 Above Average 473 75 Average 572 50 Below Average 112 25 184 0 1876 120375 Were you able to complete the purpose of your visit? 59.28 **Answer Choices** Responses Points 100 111200 1112 764 0 1876 111200

Would you still return to this website if you could get this information or service from another source?

Answer Choices	Responses	Points	Score
• Yes	1357	100	135700
• No	235	0	0
Total	1592		135700

Will you recommend this website to a friend or colleague?			79.65
Answer Choices	Responses	Points	Score
• Yes	1268	100	126800
• No	324	0	0
Total	1592		126800

Please describe your experience finding your way around (navigating) DHS.gov today.

Poor

Yes

No

Total

Total

NOTE: Excludes "Other" responses

Answer Choices	Responses	Points	Score
 Encountered no difficulties 	933	100	93300
 Had technical difficulties (e.g. error messages, broken links) 	60	0	0
 Links did not take me where I expected 	48	0	0
 Links / labels are difficult to understand, they are not intuitive 	120	0	0
 Navigated to general area but couldn't find the specific content needed 	264	0	0
 Too many links or navigational choices 	81	0	0
 Would often feel lost, not know where I was 	86	0	0
Total	1592		93300

How was your experience using our site search?

NOTE: Excludes "Did not use search" and "Other" responses

Answer Choices	Responses	Points	Score
 Encountered no difficulties 	480	100	48000
I was not sure what words to use in my search	102	0	0
 Results were not helpful 	153	0	0
 Results were not relevant to my search terms or needs 	100	0	0
 Results were too similar / redundant 	27	0	0
 Returned not enough or no results 	62	0	0
 Returned too many results 	43	0	0
Total	967		48000

66.92

Score

35475

28600

2800

Score

85.24

0

0

49.64

58.61

DHS.gov Customer Satisfaction Survey

Time Period: 04/01/2021-04/30/2021

Demographic Information

What Information were you looking for today?

Answer Choices	Responses	Percentage
 Border management 	71	3.78%
 Contact information 	59	3.14%
 Contracting opportunities 	34	1.81%
 Cybersecurity 	100	5.33%
Disaster assistance	40	2.13%
 Email, RSS feeds, or subscription services 	14	0.75%
 Forms or publications 	44	2.35%
 Human trafficking 	115	6.13%
 Immigration and citizenship 	147	7.84%
 Information about DHS (leadership, history, etc.) 	86	4.58%
 Jobs / career information 	152	8.10%
 Law enforcement 	49	2.61%
News	35	1.87%
 Photographs 	3	0.16%
 Small business resources 	13	0.69%
Training	169	9.01%
Travel	94	5.01%
 Videos 	6	0.32%
Other	645	34.38%
otal	1876	100%

If you weren't able to complete your visit, please select the option that best describes your difficulty.

Answer Choices	Responses	Percentage
Bad link	14	2.52%
 Content wasn't easy to understand 	0	0.00%
 Could not find what I was looking for 	456	82.01%
Error on page	19	3.42%
 Multimedia / technical problem 	18	3.24%
 Outdated information 	49	8.81%
Other	0	0.00%
Total	556	100%

Which of the following best describes you?

Answer Choices	Responses	Percentage
Business representative	127	7.98%
Educator	89	5.59%
 Federal government employee 	107	6.72%
 First responder / law enforcement official 	80	5.03%
 Government contractor 	125	7.85%
 International visitor 	29	1.82%
 Job seeker 	131	8.23%
Media representative	13	0.82%
 Non-profit staff or volunteer 	67	4.21%
 Seeking citizenship or immigration information 	70	4.40%
 State, tribal, territorial or local government representative 	29	1.82%
Student	256	16.08%
 Traveler (domestic or international) 	123	7.73%
• Other	346	21.73%
Total	1592	100%