Sep 1, 2016 - Sep 30, 2016

DHS.gov Web Performance Metrics



Total Visits

2	1	04.	n	a	Q
J.	-	UT.	·	J	o

% of Total: 100.00% (3,404,098)



Avg. Visit Duration

00:01:34

Avg for View: 00:01:34 (0.00%)



Pageviews

5,924,025

% of Total: 100.00% (5,924,025)



Unique Visitors

1,591,368

% of Total: 100.00% (1,591,368)



Avg. Pages / Visit

1.74

Avg for View: 1.74 (0.00%)

Avg. Time on Page

nn	۱-۱	በኃ	·- N	7

Avg for View: 00:02:07 (0.00%)



Bounce Rate

69.60%

Avg for View: 69.60% (0.00%)

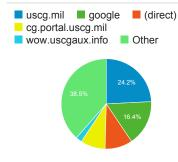
Top Pages

Page Title	Pageviews	Bounce Rate
National Terrorism Advisory Syst em Widget	3,359,366	81.94%
Homeland Security	243,914	3.38%
What is Suspicious Activity? Ho meland Security	55,433	84.91%
Search Job Postings Homeland Security	49,672	18.64%
Identify a Victim Homeland Security	46,245	81.00%
Check Immigration Case Status Homeland Security	44,006	44.73%
REAL ID Enforcement in Brief H omeland Security	39,817	52.76%
Homeland Security Careers Homeland Security	39,546	27.84%
How Do I? Homeland Security	39,490	37.08%
Topics Homeland Security	33,492	46.50%

Visits by Social Network

Social Network	Sessions
Facebook	14,159
Blogger	7,668
Twitter	2,146
Weebly	1,402
LinkedIn	563
Stack Exchange	330
reddit	109
YouTube	80
WordPress	67
Disqus	48









Sep 1, 2016 - Sep 30, 2016

DHS.gov Search Web Performance Metrics



Visits to DHS.gov

3,404,098

% of Total: 100.00% (3,404,098)



Total Internal Searches

98,694

% of Total: 100.00% (98,694)



Total External Searches (Google)

603,677

% of Total: 17.73% (3,404,098)



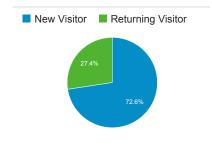
Top Internal Searches by Search Term

Search Term	Total Unique Searches
careers	931
single father	812
jobs	608
case status	578
forms	511
esta	493
immigration	412
esta application	392
Jobs	325
i94	298

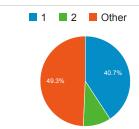
Top External Searches (Google - as reported)

Keyword	Sessions
us passport application	918
(not set)	906
homeland security jobs	554
us passport	496
uscis case status	330
passport	323
cyber security	231
redress number	207
active shooter training	198
esta	173

New vs. Returned Visitors







Time Period: 9/1/2016 - 9/30/2016

Voice of the Customers

Feedback:

- The major customer issues to improve on the DHS.gov site include making content easier to find, label pages and navigation to help customers find relevant content quickly and easily.
- Other items to improve on the DHS.gov site include simplifying links and navigation choices, making navigation more intuitive, and remediating broken links.

Comp	مtما	lict av	/ailah	مرر ما	on r	ם ווחם:	c+
COHID	iete	แรเสง	/สแสม	ie uu	וווטי	euue	bι

* Source: surveymonkey.com

Final Recommendations:

We continue to review and work on recommendations from DHS.gov metrics reports. The DHS.gov Web Team documents and analyzes the success of improvements through metrics in addition to emerging technologies, recommendations and actions.

Recommendations:

• **Difficulty Finding Content, Feeling Lost and Mislabeled Links:** The DHS.gov Web Team continues to implement more left navigation throughout site and restructure content and hyperlinks to promote a more productive, user-friendly experience.

Actions Taken:

- In an effort to address long-standing customer concerns and issues with DHS.gov, we launched a redesigned DHS.gov at the beginning of June 2016. Some of the specific differences you'll see are:
- 1. Compatibility for both desktop computers and mobile devices (phones and tablets)
- 2. Cleaner, easier-to-read site format and presentation
- 3. Faster and more accurate site navigation using our internal search function and external search engines (like Google and Bing)

Throughout the course of this effort, we updated more than 9,000 pages to simplify how information is presented to the user. Each page now features easy-to-read type and a clear introduction, so you can quickly determine if you are on the right page. We also built in collapsing sections so that longer pages of content can be quickly skimmed for relevant information, and fixed over 1,350 broken links and over 4,330 misspellings across the site.

The new DHS.gov is also fully accessible, reinforcing the Department's commitment to meet or exceed federal Section 508 compliance standards.

Finally, we introduced new tools like updated slideshows and image carousels, which highlight new

Time Period: 9/1/2016 - 9/30/2016

information and announcements from the Department.

Increase Visibility: We continue to update our Frequently Requested Pages area to
our web site each month according to our web metrics analysis. We also continue
to add both internal and external links to our rotational banners, blogs and
multimedia to help our readers find content quickly and easily.

Time Period: 9/1/2016 - 9/30/2016

Top Landing Pages and Search Queries – September 2016

Most Visited Pages: For the month of November, the National Terrorism Advisory System, Trusted Traveler Program, Immigration and Cyber Security topped the most visited landing pages on DHS.gov.

Top 10 Visited DHS.gov Landing Pages: *

Page	Sessions	Percent New Sessions	New Users	Bounce Rate	Pages per Session
/ntas/index.shtm	2,155,357	24.09%	519,329	82.13%	1.46
/index.shtm	171,904	77.65%	133,476	3.39%	3.45
/see-something-say-something/what- suspicious-activity	45,731	84.37%	38,581	84.99%	1.27
/blue-campaign/identify-victim	39,790	84.13%	33,474	81.07%	1.58
/how-do-i/check-immigration-case-status	28,464	65.87%	18,749	44.88%	1.74
/ntas	24,111	12.58%	3,034	64.86%	1.67
/real-id-enforcement-brief	24,072	87.38%	21,033	52.75%	2.15
/trusted-traveler-programs	20,582	83.54%	17,194	18.77%	1.56
/e-passports	19,619	89.87%	17,632	80.36%	1.37
/trusted-traveler-comparison-chart	18,615	83.98%	15,632	57.96%	1.22
Totals and Averages	2,548,245	69.65%	818,134	57.12%	1.75

Top Search Engine Queries: External and internal search queries continue to follow similar trends.

Top Internal Search Queries*	Top External Search Queries*
(excludes "dhs" and repeating/similar queries)	(excludes "dhs" and repeating/similar queries)
careers	us passport application
single father	(not set)
jobs	homeland security jobs
case status	us passport
forms	uscis case status
esta	passport
immigration	cyber video
esta application	redress number
jobs	active shooter training
i94	esta

*Source: Google Analytics

Time Period: 9/1/2016 - 9/30/2016

Overall Customer Satisfaction Score			71.68
How would you rate your overall experience today?			66.7
Answer Choices	Responses	Points	Score
 Outstanding 	386	100	3860
Above Average	548	75	4110
 Average 	486	50	2430
Below Average	104	25	260
• Poor	74	0	(
Total	1598		10660
Were you able to complete the purpose of your visit?			61.08
Answer Choices	Responses	Points	Scor
• Yes	976	100	9760
■ No	622	0	
Total	1598		97600
Would you still return to this website if you could get this information or service from another source?			89.61
Answer Choices	Responses	Points	Score
• Yes	1432	100	14320
• No	166	0	
Total	1598		14320
Will you recommend this website to a friend or colleague?			82.54
Answer Choices	Dognouses	Points	Score
• Yes	Responses 1319	100	131900
• No	279	0	131900
Total	1598		13190
Please describe your experience finding your way around			65.21
(navigating) DHS.gov today.			
NOTE: Excludes "Other" responses			
NOTE: Excludes Other responses			
Answer Choices	Responses	Points	Score
Encountered no difficulties	969	100	96900
 Had technical difficulties (e.g. error messages, broken links) 	45	0	
Links did not take me where I expected	130	0	
 Links / labels are difficult to understand, they are not intuitive 	57	0	
 Navigated to general area but couldn't find the specific content needed 	222	0	
Too many links or navigational choices	32	0	
Would often feel lost, not know where I was	31	0	
Total	1486		9690
How was your experience using our site search?			56.87
NOTE: Excludes "Did not use search" and "Other" responses			
Answer Choices	Responses	Points	Scor
Encountered no difficulties	443	100	4430
 I was not sure what words to use in my search 	79	0	
Results were not helpful	120	0	
 Results were not relevant to my search terms or needs 	69	0	
 Results were too similar / redundant 	17	0	
Returned not enough or no results	34	0	
Returned too many results	17	0	
Total	779		4430

Time Period: 9/1/2016 - 9/30/2016

Demographic Information

What Information were you looking for today?

Answer Choices	Responses	Percentage
Border management	46	2.88%
Contact information	108	6.76%
 Contracting opportunities 	18	1.13%
 Cybersecurity 	166	10.39%
Disaster assistance	37	2.32%
 Email, RSS feeds, or subscription services 	17	1.06%
Forms or publications	90	5.63%
Human trafficking	64	4.01%
 Immigration and citizenship 	118	7.38%
 Information about DHS (leadership, history, etc.) 	133	8.32%
 Jobs / career information 	285	17.83%
Law enforcement	70	4.38%
• News	68	4.26%
Photographs	3	0.19%
Small business resources	22	1.38%
Training	148	9.26%
Travel	190	11.89%
 Videos 	15	0.94%
Total	1598	100%

If you weren't able to complete your visit, please select the option that best describes your difficulty.

Answer Choices	Responses	Percentage
Bad link	14	2.11%
 Content wasn't easy to understand 	47	7.10%
 Could not find what I was looking for 	369	55.74%
Error on page	19	2.87%
 Multimedia / technical problem 	12	1.81%
Outdated information	18	2.72%
Other	183	27.64%
Total	662	100%

Which of the following best describes you?

Answer Choices	Responses	Percentage
Business representative	153	9.57%
• Educator	98	6.13%
Federal government employee	107	6.70%
First responder / law enforcement official	98	6.13%
Government contractor	61	3.82%
 International visitor 	45	2.82%
 Job seeker 	181	11.33%
Media representative	11	0.69%
 Non-profit staff or volunteer 	72	4.51%
 Seeking citizenship or immigration information 	58	3.63%
State, tribal, territorial or local government representative	41	2.57%
Student	273	17.08%
Traveler (domestic or international)	161	10.08%
Other	239	14.96%
Total	1598	100%