

Department of Homeland Security Freedom of Information Act Monthly Report December 2014

Department of Homeland Security

Freedom of Information Act Monthly Report FY 2015

FOIA Requests

Received this month 17,494
Processed this month 19,224
Total Received this FY 57,490
Total Processed this FY 53,279
Proactive Releases (Pgs) 3,880

Comparison of Numbers of Requests from FY 2014 and Current Monthly Report – Requests Received, and Processed

	Number of Rec	uests Received	Number of Re	quests Processed
Component	Received During Fiscal Year from FY 2014 Annual Report	Received During Fiscal Year from Current Monthly Reports	Processed During Fiscal Year from FY 2014 Annual Report	Processed During Fiscal Year from Current Monthly Reports
CBP	47,261	10,860	51,056	9,908
CRCL	80	13	74	10
FEMA	772	185	508	137
FLETC	103	26	99	25
I&A	244	54	255	43
ICE	85,081	6,892	33,644	6,936
NPPD	7,775	1,757	5,581	3,405
OIG	177	64	166	50
OPS	59	21	59	19
PRIV	874	141	666	126
S&T	68	18	68	13
TSA	859	121	491	80
USCG	3,203	594	2,620	305
USCIS	143,794	36,387	141,700	32,021
USSS	1,061	357	1,047	201
AGENCY OVERALL	291,413	57,490	238,034	53,279

Comparison of Backlogged Requests from FY 2014 Annual Report and Current Monthly Reports

Component	Number of Backlogged Requests as of End FY 2014	Number of Backlogged Requests from Current Monthly Reports	Percent Change
CBP	34,307	36,435	INCREASE 6%
CRCL	3	5	INCREASE 67%
FEMA	709	824	INCREASE 16%
FLETC	1	7	INCREASE 600%
I&A	22	22	NO CHANGE 0%
ICE	56,863	56,760	DECREASE 0%
NPPD	2,245	2,306	INCREASE 3%
OIG	48	65	INCREASE 35%
OPS	0	0	NO CHANGE 0%
PRIV	64	91	INCREASE 42%
S&T	1	2	INCREASE 100%
TSA	924	984	INCREASE 6%
USCG	1,261	1,710	INCREASE 36%
USCIS	5,026	10,436	INCREASE 108%
USSS	539	820	INCREASE 52%
AGENCY OVERALL	102,133	110,467	INCREASE 8%

FOIA Appeals

Received this month 339
Processed this month 264
Total Received this FY 922
Total Processed this FY 789

$Comparison \ of \ Numbers \ of \ Administrative \ Appeals \ from \ FY\ 2014 \ and \ Current \ Monthly \ Reports-Appeals \ Received, and \ Processed$

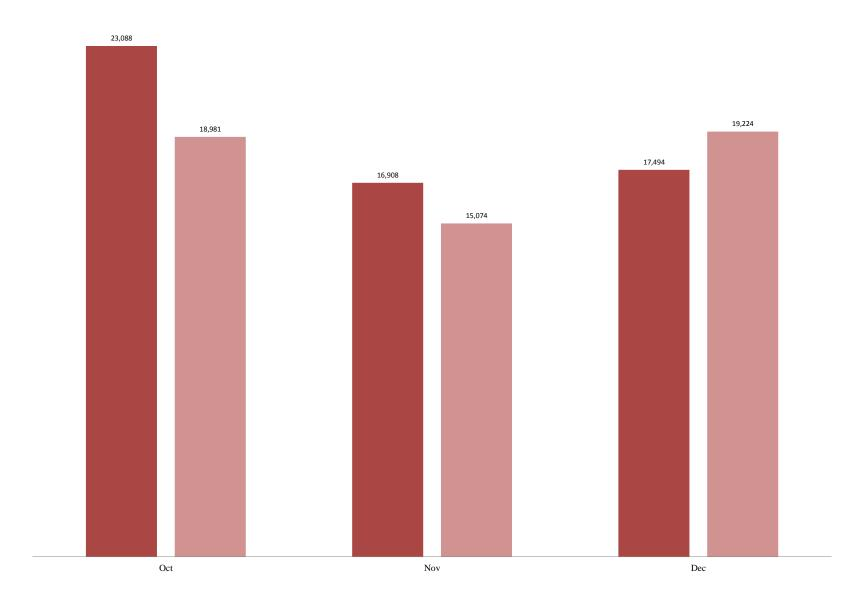
	Number of Ap	peals Received	Number of Ap	peals Processed
Component	Received During Fiscal Year from FY 2014 Annual Report	Received During Fiscal Year from Current Monthly Reports	Processed During Fiscal Year from FY 2014 Annual Report	Processed During Fiscal Year from Current Monthly Reports
CBP	1004	342	991	297
FEMA	16	4	17	0
FLETC	2	0	4	0
ICE	477	71	339	18
OGC	93	21	101	16
OIG	16	3	25	13
TSA	35	2	36	11
USCG	32	12	28	12
USCIS	1,926	452	1,919	416
USSS	33	15	30	6
AGENCY OVERALL	3,634	922	3,490	789

Comparison of Backlogged Administrative Appeals from FY 2014 and Current Monthly Reports

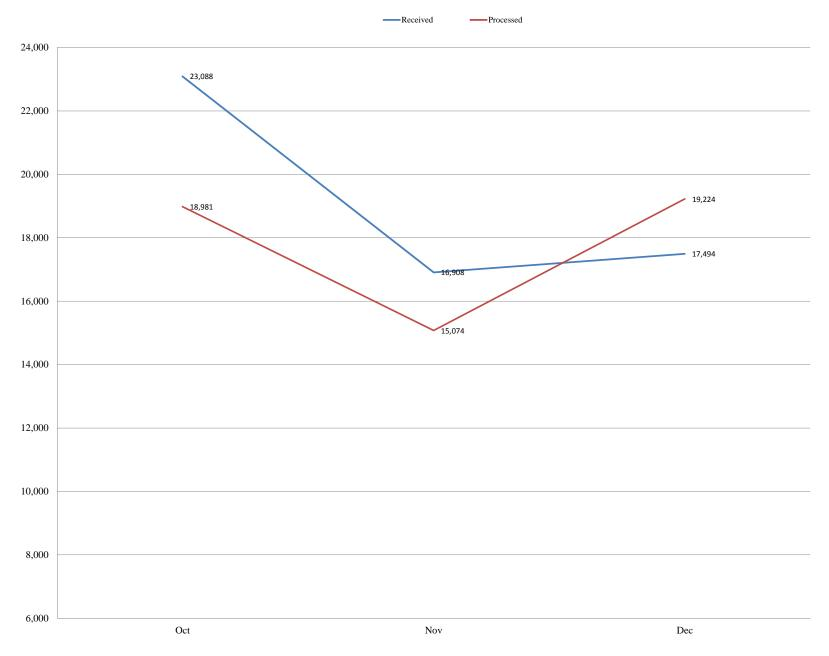
Component	Number of Backlogged Appeals as of End of FY 2014	Number of Backlogged Appeals from Current Monthly Reports	Percent Change
CBP	8	54	INCREASE 575%
FEMA	30	32	INCREASE 7%
FLETC	0	0	NO CHANGE 0%
ICE	43	137	INCREASE 219%
OGC	11	9	DECREASE 18%
OIG	17	9	DECREASE 47%
TSA	12	4	DECREASE 67%
USCG	33	32	NO CHANGE 3%
USCIS	2	30	INCREASE 1400%
USSS	4	3	DECREASE 25%
AGENCY OVERALL	160	310	INCREASE 94%

Composite DHS Monthly Production Rate of Received and Processed FOIA Requests

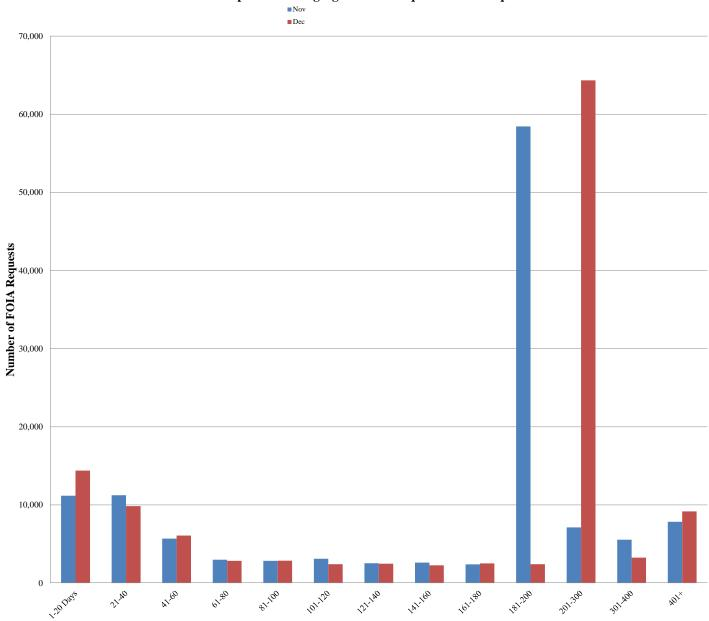
■ Received ■ Processed



Composite DHS Monthly Production Rates of Received and Processed FOIA Requests



Composite Pending Age of DHS Requests FOIA Requests



Date Range

10 Oldest as Reported in FOIA Annual Report FY 2014

Red= Cases that are still open

Green= Cases closed in the last reporting period

No Fill=Indicates that the case wasa closed in previous month or earlier

Pending Requests – Ten Oldest Pending Perfected Requests

Component	Sub-Row Heading	10th	9th	8th	7th	6th	5th	4th	3rd	2nd	Oldest Request
Сотронен	Date of Receipt	2012-11-08	2012-11-08	2012-11-08	2012-11-08	2012-11-07	2012-11-07	2012-11-07	2012-11-06	2012-10-23	2012-10-09
CBP	Number of Days		100	400							
	Pending	482	482	482	482	482	483	483	484	494	504
	Date of Receipt	N/A	2012-09-29	2012-09-24	2012-09-24	2012-09-03	8/25/2014	8/25/2014	2014-07-30	2014-05-19	2014-03-24
CRCL	Number of Days	0	1	4	4	19	26	26	44	96	136
	Pending										
EEMA	Date of Receipt	2012-03-09	2012-03-05	2012-03-05	2012-02-27	2012-02-08	2012-02-06	2011-11-28	2011-01-03	2010-09-10	2007-09-07
FEMA	Number of Days Pending	644	648	648	653	665	667	715	944	1,020	1,761
	Date of Receipt	N/A	N/A	N/A	2014-09-24	2014-09-24	2014-09-11	2014-09-11	2014-09-11	2014-09-09	2014-08-22
FLETC	Number of Days										
	Pending	0	0	0	1	1	13	13	13	15	27
	Date of Receipt	2014-05-15	2014-04-29	2014-04-10	2014-01-20	2013-10-22	2013-10-18	2013-09-27	2013-08-01	2013-07-22	2013-02-12
I&A	Number of Days	100	111	124	182	244	246	260	300	308	420
	Pending	100	111	124	162	244	240	200			420
	Date of Receipt	2013-06-24	2013-06-24	2013-05-21	2013-04-30	2013-04-17	2013-04-10	2012-11-15	2012-11-15	2012-11-04	2012-10-10
ICE	Number of Days	327	327	350	365	374	379	478	478	485	503
	Pending	2014 01 15				2014 01 15	2014 01 15	2014 01 07	2014.01.06		2014.01.06
NPPD	Date of Receipt Number of Days	2014-01-15	2014-01-15	2014-01-15	2014-01-15	2014-01-15	2014-01-15	2014-01-07	2014-01-06	2014-01-06	2014-01-06
NIID	Pending	185	185	185	185	185	185	191	192	192	192
	Date of Receipt	2013-08-30	2013-08-06	2013-08-06	2013-06-17	2013-06-13	2013-05-20	2013-03-13	2013-03-01	2013-02-28	2013-02-01
OIG	Number of Days										
	Pending	280	297	297	332	334	351	399	407	408	526
	Date of Receipt	N/A									
OPS	Number of Days	0	0	0	0	0	0	0	0	0	0
	Pending	,									-
DD III	Date of Receipt	2013-11-13	2013-10-24	2013-10-21	2013-10-17	2013-10-17	2013-09-25	2013-09-03	2013-08-26	2013-08-26	2013-07-08
PRIV	Number of Days Pending	220	233	236	238	238	242	258	263	263	298
	Date of Receipt	N/A	2014-07-18								
S&T	Number of Days										
	Pending	0	0	0	0	0	0	0	0	0	52
	Date of Receipt	2010-08-26	2010-06-24	2010-06-14	2010-04-10	2010-03-30	2010-03-22	2010-02-25	2010-01-29	2010-01-05	2009-11-23
TSA	Number of Days	1.030	1,074	1,082	1,133	1,135	1,141	1,158	1,172	1,189	1,217
	Pending	ŕ	, i	1				·			
TYGGG	Date of Receipt	2010-06-11	2010-05-26	2010-05-17	2010-05-07	2010-04-27	2010-04-05	2010-03-30	2010-02-24	2010-02-22	2009-11-25
USCG	Number of Days	1091	1102	1109	1115	1123	1139	1143	1167	1169	1223
	Pending Date of Receipt	2014-01-31	2014-01-29	2014-01-24	2014-01-24	2014-01-23	2014-01-22	2014-01-21	2014-01-06	2013-12-04	2013-11-21
USCIS	Number of Days										
00010	Pending	173	175	178	178	179	180	181	184	215	223
	Date of Receipt	2009-06-15	2009-01-30	2009-01-14	2008-10-08	2008-02-05	2008-01-29	2007-11-26	2007-10-18	2007-01-09	2006-12-01
USSS	Number of Days	1,336	1,430	1,440	1,505	1,677	1,682	1,725	1,750	1,946	1,970
	Pending					·	*	·		·	
AGENCY	Date of Receipt	2009-01-30	2009-01-14	2008-10-08	2008-02-05	2008-01-29	2007-11-26	2007-10-18	2007-09-07	2007-01-09	2006-12-01
OVERALL	Number of Days	1,430	1,440	1,505	1,677	1,682	1,725	1,750	1,761	1,946	1,970
	Pending	7.23	,	7.7		,	,	,	,	7	7

The data contained in this report is draft and posted publicly as a matter of administrative discretion

Ten Oldest Pending Administrative Appeals

Component	Sub-Row Heading	10th	9th	8th	7th	6th	5th	4th	3rd	2nd	Oldest Appeal
	Date of Receipt	2014-09-12	2014-09-12	2014-06-05	2014-03-07	2014-03-07	2013-12-23	2013-12-16	2013-12-16	2013-12-12	2013-12-03
CBP	Number of Days Pending	13	13	84	148	148	202	207	207	209	216
	Date of Receipt	2012-10-12	2012-07-24	2012-03-06	2011-10-28	2011-10-22	2010-10-11	2010-04-12	2009-08-31	2009-06-25	2009-02-26
FEMA	Number of Days Pending	501	557	655	742	758	1007	1134	1282	1328	1412
	Date of Receipt	N/A									
FLETC	Number of Days Pending	0	0	0	0	0	0	0	0	0	0
	Date of Receipt	2013-04-11	2013-04-11	2013-04-10	2013-03-27	2013-03-13	2013-03-13	2013-02-20	2013-02-20	2013-01-14	2013-01-02
ICE	Number of Days Pending	371	371	372	382	392	392	407	407	432	440
	Date of Receipt	2014-08-27	2014-08-22	2014-08-22	2014-08-08	2014-07-25	2014-06-24	2014-06-03	2014-04-29	2014-02-18	2013-10-27
OGC	Number of Days Pending	24	27	27	37	47	69	84	108	258	235
	Date of Receipt	2013-07-25	2013-06-24	2012-12-17	2012-09-06	2012-06-06	2012-07-03	2010-11-10	2010-09-15	2009-01-14	2008-11-14
OIG	Number of Days Pending	305	327	457	526	548	571	986	1025	1440	1480
	Date of Receipt	2014-06-25	2014-04-28	2014-04-28	2014-04-23	2014-02-27	2014-02-04	2014-01-09	2013-11-27	2013-10-23	2012-11-15
TSA	Number of Days Pending	72	112	115	157	159	171	189	220	243	475
	Date of Receipt	2013-07-02	2013-06-18	2013-06-12	2013-05-06	2013-04-04	2013-03-15	2013-02-18	2013-01-30	2012-08-02	2009-03-10
USCG	Number of Days Pending	321	331	335	361	383	397	416	428	550	1404
	Date of Receipt	2014-09-15	2014-09-15	2014-09-10	2014-09-10	2014-09-10	2014-09-10	2014-09-10	2014-09-10	2014-08-08	2014-07-18
USCIS	Number of Days Pending	12	12	15	15	15	15	15	15	38	53
	Date of Receipt	N/A	N/A	N/A	N/A	N/A	2014-09-05	2014-08-27	2014-08-13	2014-08-08	2014-06-24
USSS	Number of Days Pending	0	0	0	0	0	17	23	33	38	68
AGENCY	Date of Receipt	2010-11-10	2010-10-11	2010-09-15	2010-04-12	2009-08-31	2009-06-25	2009-03-10	2009-02-26	2009-01-14	2008-11-14
OVERALL	Number of Days Pending	986	1,007	1,025	1,134	1,282	1,328	1,404	1,412	1,440	1,480

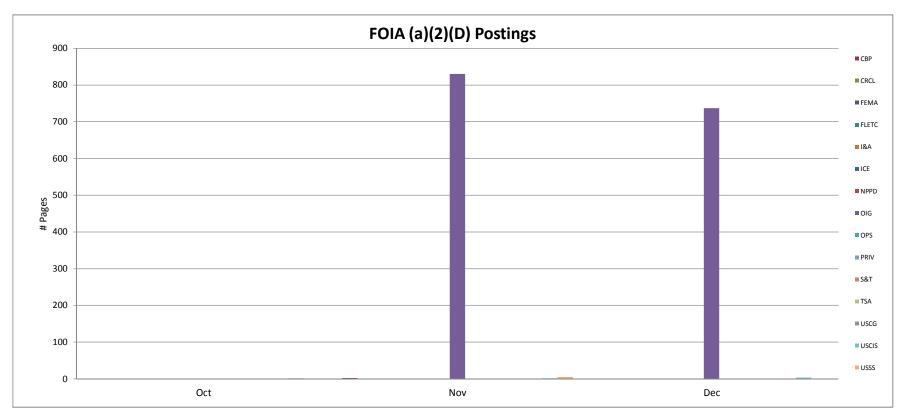
Consultations on FOIA Requests - Ten Oldest Consultations Received from Other Agencies and Pending

Component	Sub-Row Heading	10th	9th	8th	7th	6 th	5th	4th	3rd	2nd	Oldest Consult
	Date of Receipt	2013-05-22	2013-04-15	2013-04-04	2013-02-21	2013-02-21	2012-012-06	2013-06-28	2012-05-31	2012-04-10	2012-03-16
CBP	Number of Days Pending	349	376	383	413	413	464	574	594	630	647
	Date of Receipt	N/A	N/A	N/A	N/A	N/A	N/A	N/A	N/A	N/A	N/A
CRCL	Number of Days Pending	0	0	0	0	0	0	0	0	0	0
	Date of Receipt	N/A	N/A	N/A	N/A	N/A	N/A	N/A	N/A	N/A	2014-03-18
FEMA	Number of Days Pending	0	0	0	0	0	0	0	0	0	168
	Date of Receipt	N/A	N/A	N/A	N/A	N/A	N/A	N/A	N/A	N/A	N/A
FLETC	Number of Days Pending	0	0	0	0	0	0	0	0	0	0
	Date of Receipt	N/A	N/A	N/A	N/A	9/3/2014	8/26/2014	8/26/2014	8/12/2014	8/12/2014	7/14/2014
I&A	Number of Days Pending	0	0	0	0	20	26	26	36	36	57
	Date of Receipt	2013-06-24	2013-06-24	2013-06-24	2013-06-24	2013-04-10	2013-04-10	2013-04-10	2013-04-10	2013-02-14	2013-02-14
ICE	Number of Days Pending	320	320	320	320	372	372	372	372	410	410
	Date of Receipt	N/A	N/A	N/A	N/A	N/A	N/A	N/A	N/A	N/A	N/A
NPPD	Number of Days Pending	0	0	0	0	0	0	0	0	0	0
	Date of Receipt	N/A	N/A	N/A	N/A	N/A	N/A	N/A	N/A	N/A	2/21/2014
OIG	Number of Days Pending	0	0	0	0	0	0	0	0	0	157
	Date of Receipt	N/A	N/A	N/A	N/A	N/A	N/A	N/A	N/A	N/A	N/A
OPS	Number of Days Pending	0	0	0	0	0	0	0	0	0	0
	Date of Receipt	N/A	N/A	N/A	N/A	N/A	2014-08-07	2014-07-24	2013-11-25	2013-08-06	2013-08-01
PRIV	Number of Days Pending	0	0	0	0	0	38	48	214	289	292
	Date of Receipt	N/A	N/A	N/A	N/A	N/A	N/A	N/A	N/A	N/A	N/A
S&T	Number of Days Pending	0	0	0	0	0	0	0	0	0	0

	Date of Receipt	2014-06-16	2014-03-11	2014-02-25	2013-10-18	2013-08-20	2013-06-26	2012-08-06	2012-04-12	2010-10-28	2010-09-03
TSA	Number of Days Pending	74	145	152	237	267	305	527	609	971	1008
	Date of Receipt	2014-04-29	2014-04-02	2014-03-31	2014-03-25	2014-01-05	2013-12-23	2013-11-07	2013-06-20	2011-05-05	2011-03-21
USCG	Number of Days Pending	112	130	132	136	185	202	232	329	866	899
	Date of Receipt	N/A	9/26/2014	2013-10-31							
USCIS	Number of Days Pending	0	0	0	0	0	0	0	0	3	237
	Date of Receipt	2014-04-11	2014-03-25	2014-03-06	2014-02-03	2013-12-30	2013-12-12	2013-09-03	2013-04-03	2013-02-13	2012-12-14
USSS	Number of Days Pending	123	136	149	172	197	209	277	384	419	458
AGENCY	Date of Receipt	2013-02-14	2013-02-14	2013-02-13	2012-12-14	2012-08-06	2012-04-12	2011-05-05	2011-03-21	2010-10-28	2010-09-03
OVERALL	Number of Days Pending	410	410	419	458	527	609	866	899	971	1,008

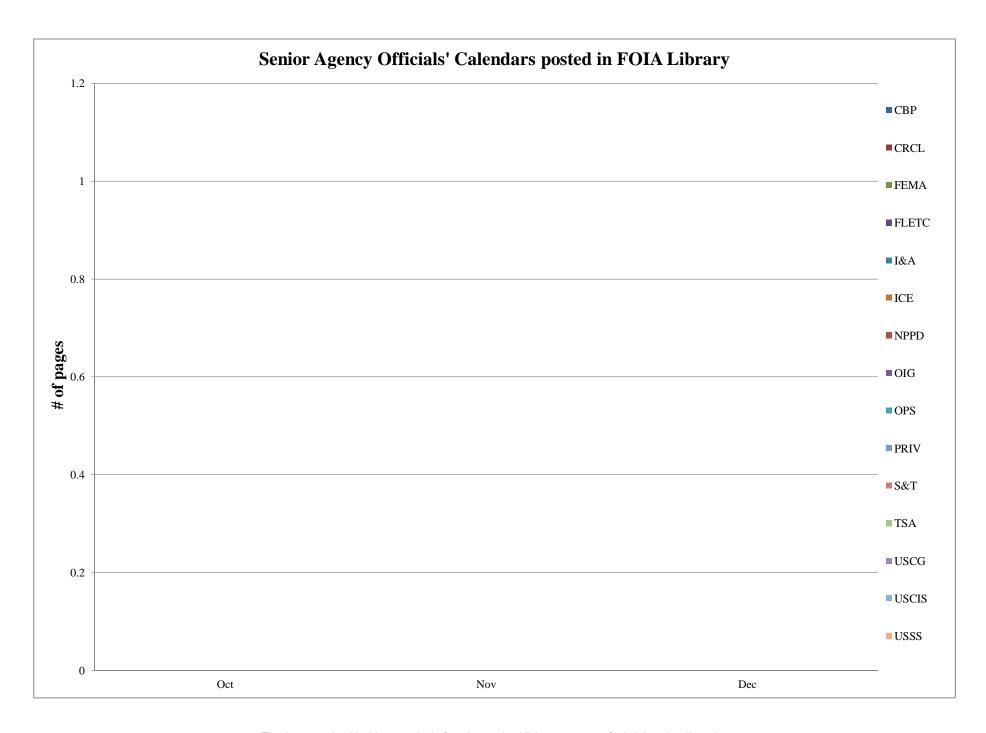
FOIA (a)(2)(D) Postings (pgs)

Component	Oct	Nov	Dec	Jan	Feb	Mar	Apr	May	Jun	Jul	Aug	Sep
CBP		2										
CRCL												
FEMA												
FLETC												
I&A												
ICE												
NPPD												
OIG		830	737									
OPS												
PRIV												
S&T												
TSA												
USCG												
USCIS	2	2	3									
USSS	·	4										
AGENCY OVERALL	2	838	740	0	0	0	0	0	0	0	0	0

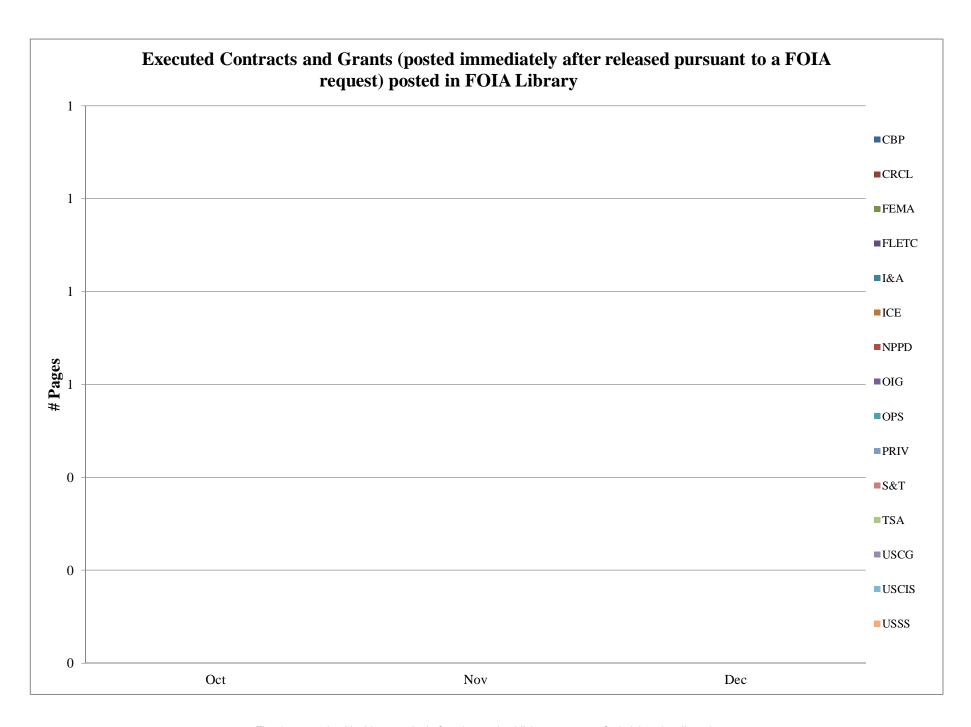


Component	Date Posted	Pages	Document
USCIS	10/6/2014	1	Average Processing Times NRC-Track 1,2,3 and SIG - Track 1 and 2
USCIS	10/6/2014	1	Average Processing Times NRC-Track 1,2,3 and SIG - Track 1 and 2
USSS	10/1/2014	20	20130322 - Part 20
USSS	10/30/2014	309	20130322 - Part 21
СВР	11/18/2014	2	CBP-2014-033829
USCIS	11/5/2014	1	Average Processing Times NRC-Track 1,2,3 and SIG - Track 1 and 2
USCIS	11/17/2014	1	Average Processing Times NRC-Track 1,2,3 and SIG - Track 1 and 2
OIG	11/3/2014	830	2009-160
USSS	11/14/2014	4	20130322 - Part 22
USCIS	12/1/2014	1	Average Processing Times NRC-Track 1,2,3 and SIG - Track 1 and 2
USCIS	12/15/2014	1	Average Processing Times NRC-Track 1,2,3 and SIG - Track 1 and 2
USCIS	12/29/2014	1	Average Processing Times NRC-Track 1,2,3 and SIG - Track 1 and 2
OIG	11/21/2014	12	2014-142, 2015-20
OIG	11/21/2014	13	2014-39, 2014-89, 2014-141
OIG	11/21/2014	712	3013-160, 2014-176, 2015-14
	+		

Proactive	e Disclosui	res Posting	s (pgs) - S	Senior A	gency (Officials'	Calenda	rs poste	d in FO	IA Libra	ıry	
Component	Oct	Nov	Dec	Jan	Feb	Mar	Apr	May	Jun	Jul	Aug	Sep
СВР												
CRCL												
FEMA												
FLETC												
I&A												
ICE												
NPPD												
OIG												
OPS												
PRIV												
S&T												
TSA												
USCG												
USCIS												
USSS												
AGENCY OVERALL	0	0	0	0	0	0	0	0	0	0	0	0

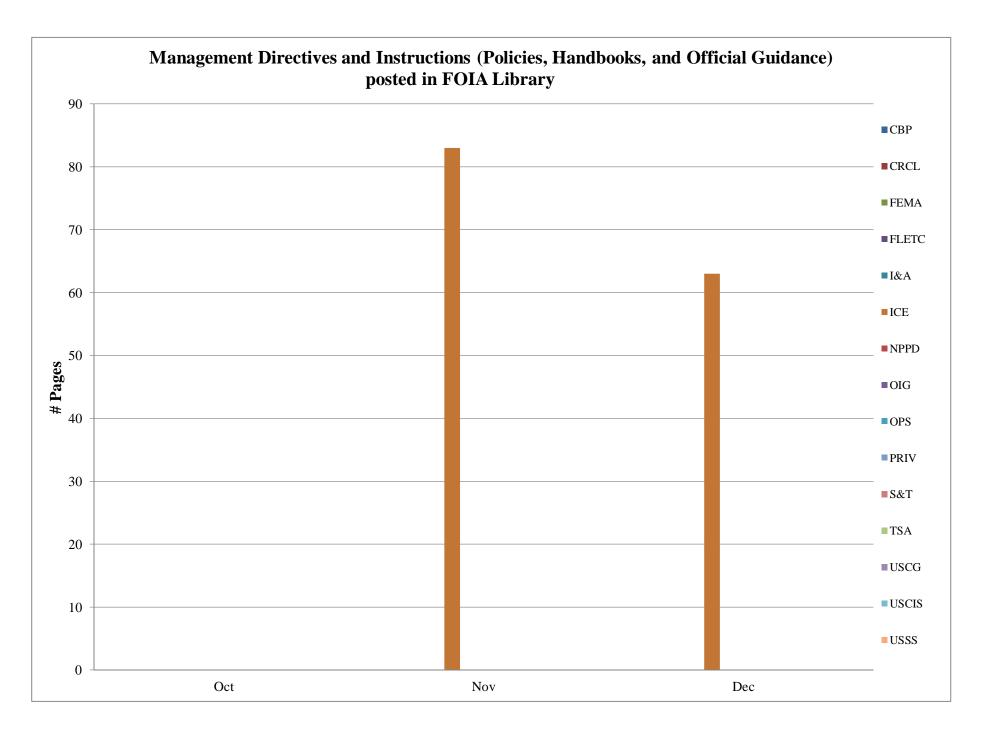


Proacti		ures Postir osted imm								Library	7	
Component	Oct	Nov	Dec	Jan	Feb	Mar	Apr	May	Jun	Jul	Aug	Sep
СВР												
CRCL												
FEMA												
FLETC												
I&A												
ICE												
NPPD												
OIG												
OPS												
PRIV												
S&T												
TSA												
USCG												
USCIS												
USSS												
AGENCY OVERALL	0	0	0	0	0	0	0	0	0	0	0	0

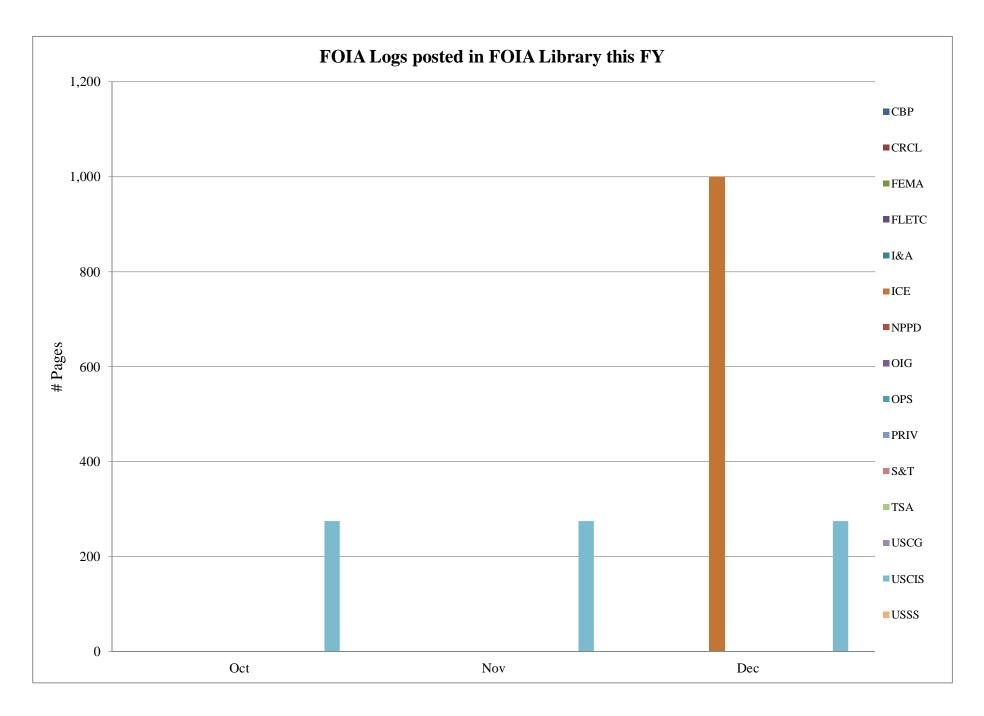


Proactive Disclosures Postings (pgs) - Management Directives and Instructions posted in FOIA Library (Policies, Handbooks, Official Guidance and Correspondence Records)

Component	Oct	Nov	Dec	Jan	Feb	Mar	Apr	May	Jun	Jul	Aug	Sep
СВР												
CRCL												
FEMA												
FLETC												
I&A												
ICE		83	63									
NPPD												
OIG												
OPS												
PRIV												
S&T												
TSA												
USCG												
USCIS												
USSS												
AGENCY OVERALL	0	83	63	0	0	0	0	0	0	0	0	0



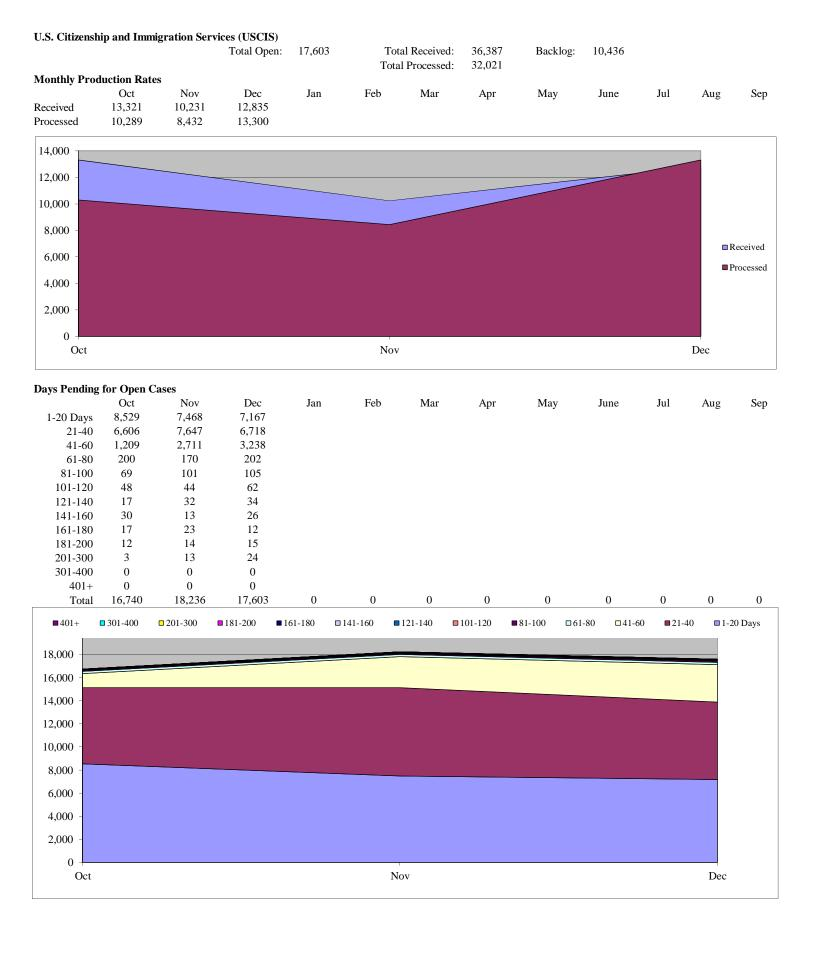
FOIA Logs posted in FOIA Library this FY (Pages)												
Component	Oct	Nov	Dec	Jan	Feb	Mar	Apr	May	Jun	Jul	Aug	Sep
СВР												
CRCL												
FEMA												
FLETC												
I&A												
ICE			1,000									
NPPD												
OIG												
OPS												
PRIV												
S&T												
TSA												
USCG												
USCIS	275	275	275									
USSS												
AGENCY OVERALL	275	275	1,275	0	0	0	0	0	0	0	0	0

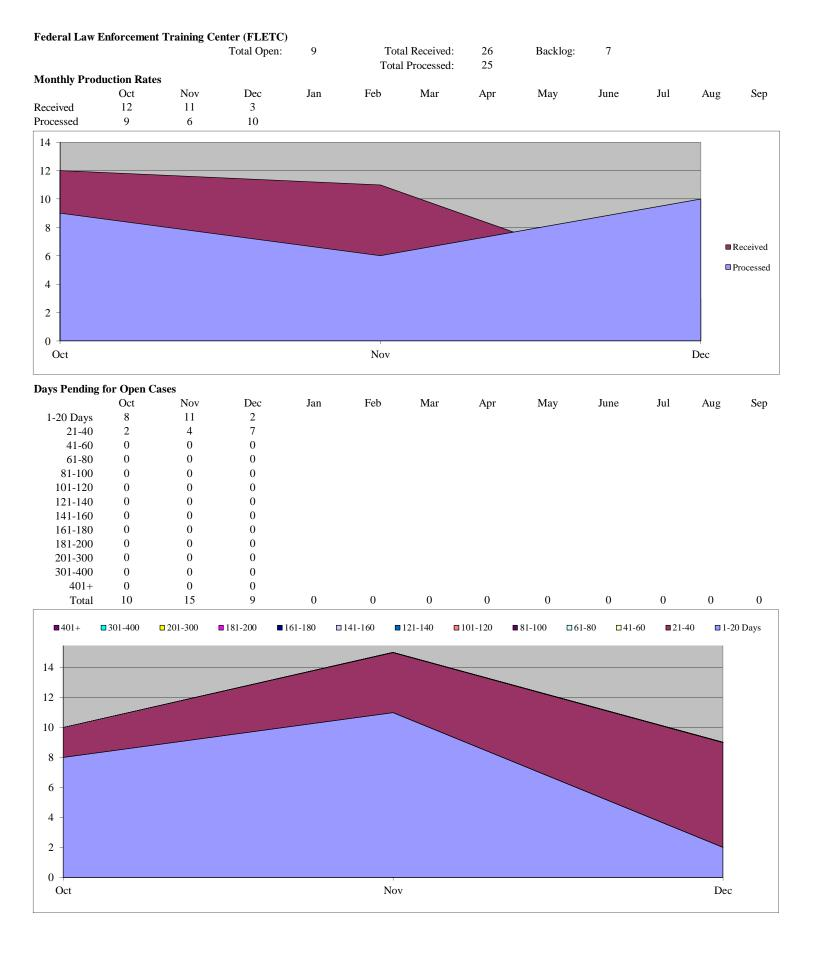


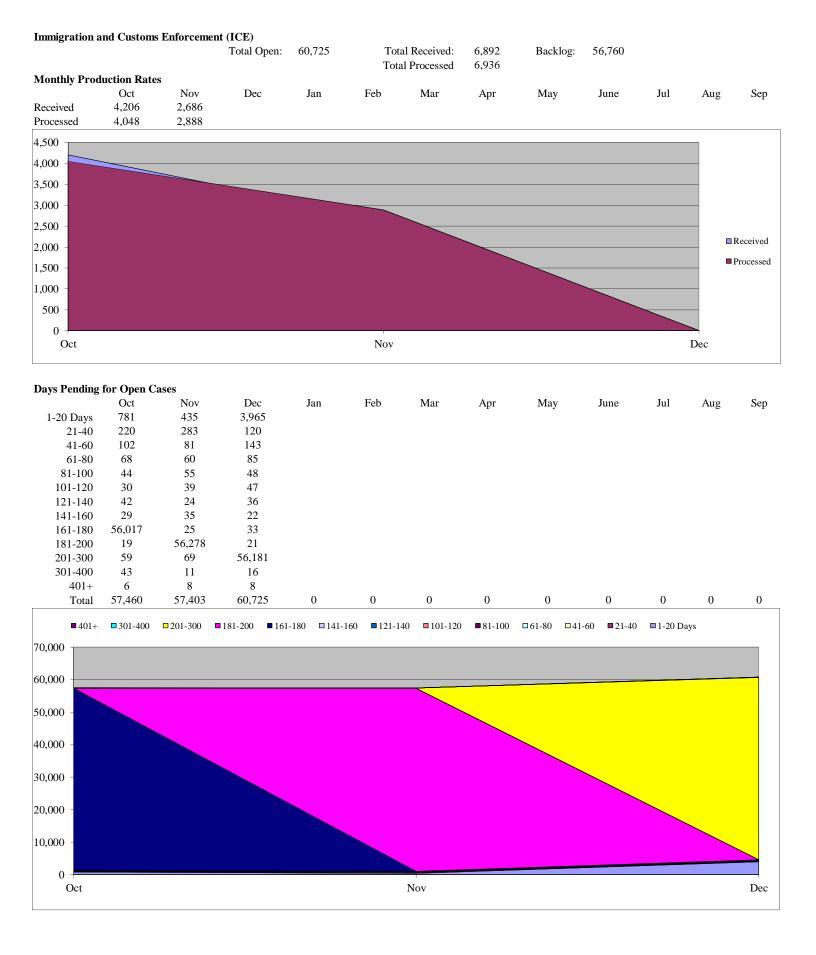
Component	Date Posted	Pages	Document
USCIS	10/21/2014	275	USCIS FOIA Logs - September 2014
USCIS	11/26/2014	275	USCIS FOIA Logs - October 2014
ICE	11/5/2014	25	2014 Sherburne County Jail, Elk River, MN, July 22-24, 2014
ICE	11/5/2014	58	Secure Communities Nationwide Interoperability Statistics- FY 2014
USCIS	12/31/2014	275	USCIS FOIA Logs - November 2014
ICE	12/1/2014	2	2014 Saint Clair County Jail Closeout Report November 4-6, 2014
ICE	12/1/2014	58	Secure Communities Nationwide Interoperability Statistics- YTD FY 2015
ICE	12/22/2014	1	2014 Lincoln County Detention Center Closeout Report December 2-4, 2014
ICE	12/2/2014	2	2014 Albany County Correctional Facility Closeout Report November 18-20, 2014
ICE	12/30/2014	1000	ICE FOIA Logs - November 2013 - March 2014
<u></u>			

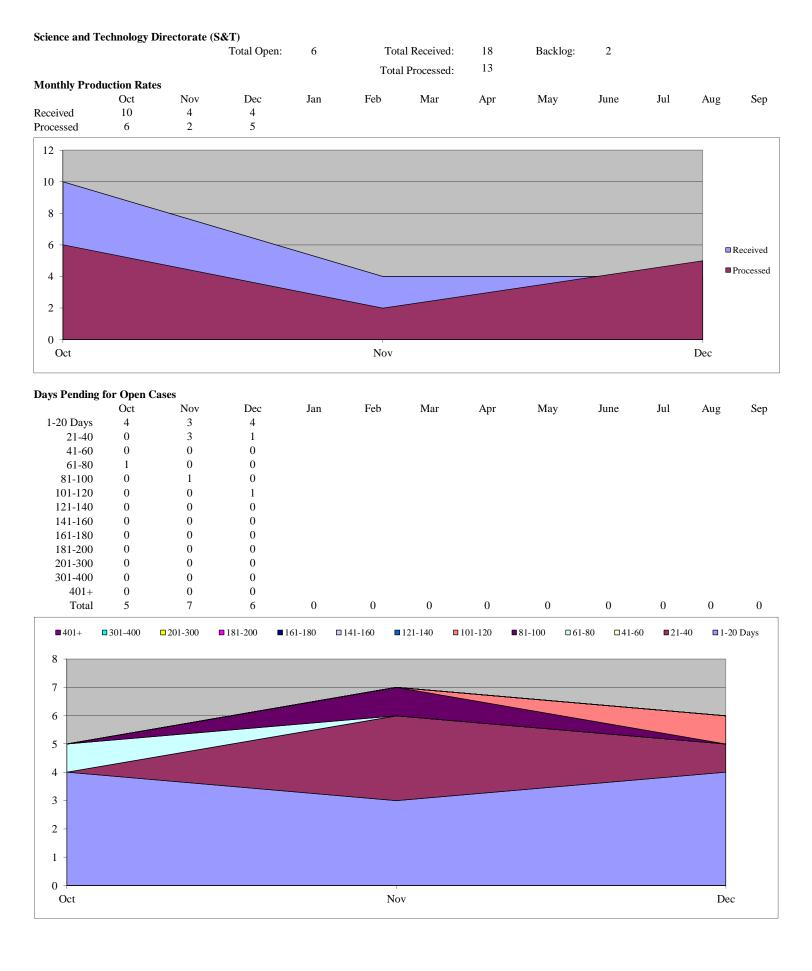
Composite Department of Homeland Security (DHS)

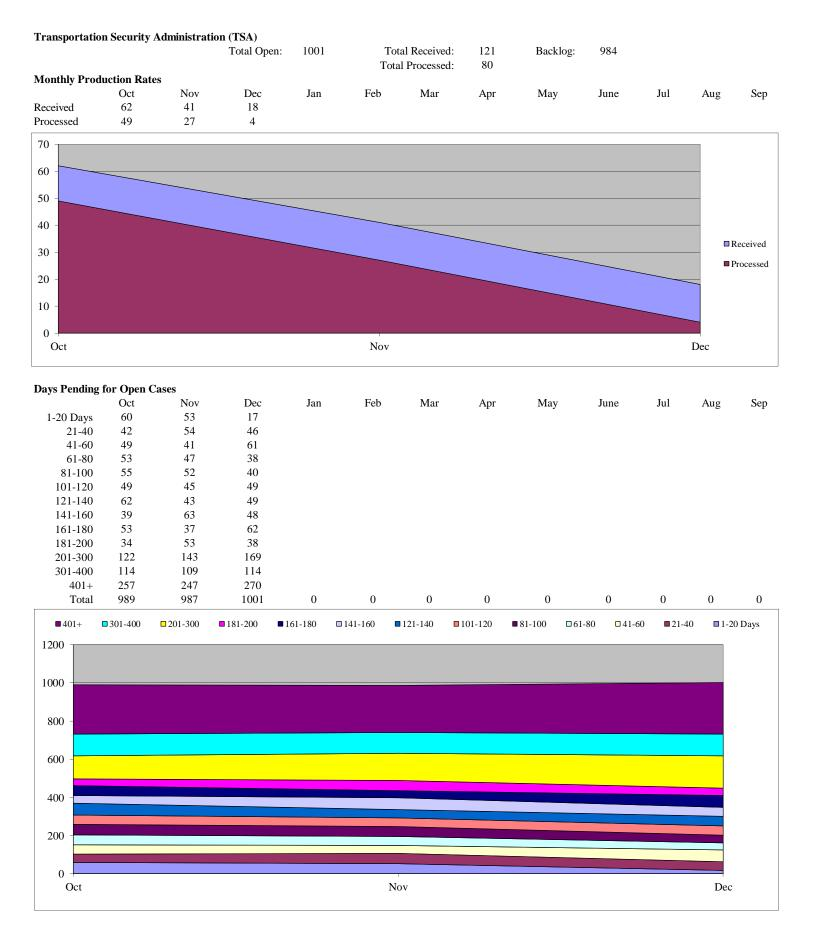
	oduction Rates Oct	Nov	Dec	Jan	Feb	Mar	Apr	May	June	Jul	Aug	Sep
Received Processed	23,088 18,981	16,908 15,074	17,494 19,224	0	0	0	0	0	0	0	0	0
25,000												
20,000												
			_									
15,000 -												
											Rece	ived
10,000 -											■ Proce	essed
10,000												
5,000												
5,000 -												
0 Oct					No	v					Dec	
						<u> </u>						
Days Pendin	g for Open Cas											
1.20 D	Oct	Nov	Dec	Jan	Feb	Mar	Apr	May	June	Jul	Aug	Sep
1-20 Days 21-40		11,182 11,243	14,402 9,846	0	0	0	0	0	0	0	0 0	0
41-60		5,694	6,083	0	0	0	0	0	0	0	0	0
61-80		2,992	2,836	0	0	0	0	0	0	0	0	0
81-100		2,843	2,871	0	0	0	0	0	0	0	0	0
101-120		3,113	2,409	0	0	0	0	0	0	0	0	0
121-140		2,535	2,466	0	0	0	0	0	0	0	0	0
141-160		2,613	2,268	0	0	0	0	0	0	0	0	0
161-180		2,395	2,517	0	0	0	0	0	0	0	0	0
181-200		58,440	2,412	0	0	0	0	0	0	0	0	0
201-300		7,118	64,334	0	0	0	0	0	0	0	0	0
301-400		5,541	3,251	0	0	0	0	0	0	0	0	0
401+		7,835	9,174	0	0	0	0	0	0	0	0	0
Total	121,607	123,544	124,869	0	0	0	0	0	0	0	0	0
■4	H01+ ■301-400	□ 201-300	■ 181-200	■161-180	□ 141-160	■121-140	■ 101-120	■81-100 □61	-80 □41-60	■21-40	□ 1-20 Da	ıys
140,000												
120,000												
100,000												
80,000 -												
60,000 -												
40,000												
20,000												
0 Oct						Nov					Dec	
Oct						INUV					Dec	





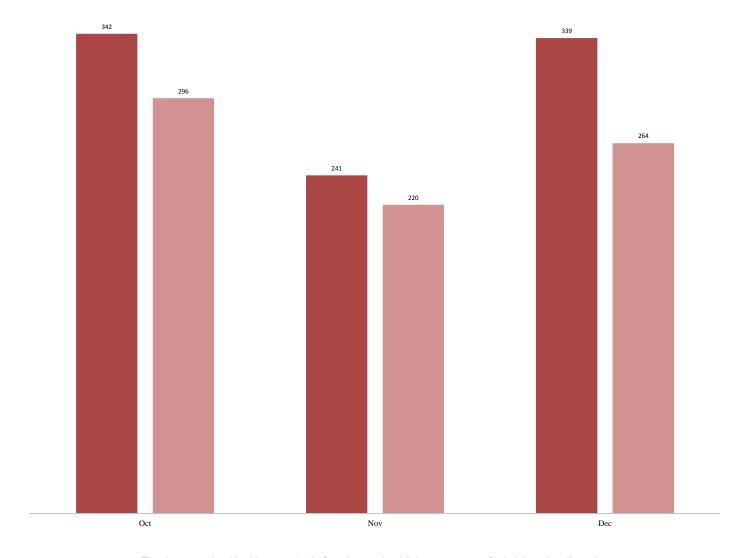




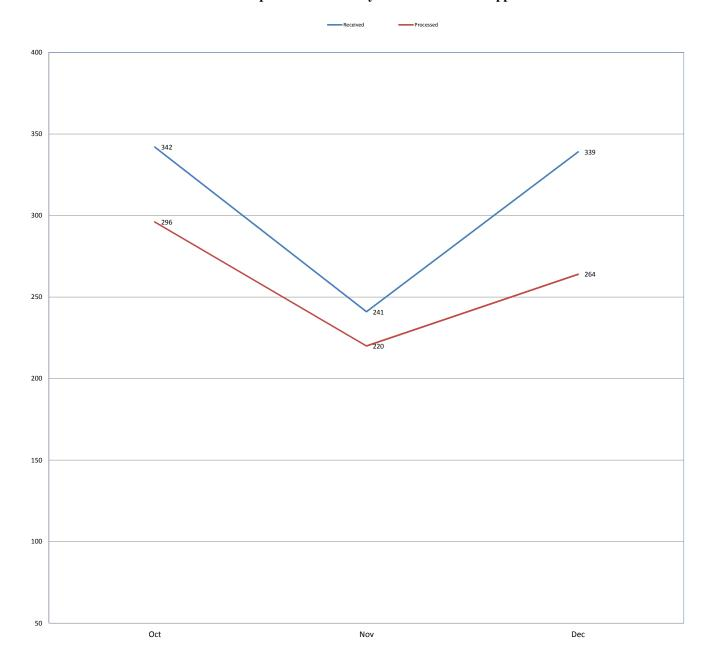


Composite DHS Monthly Production Rated - Appeals

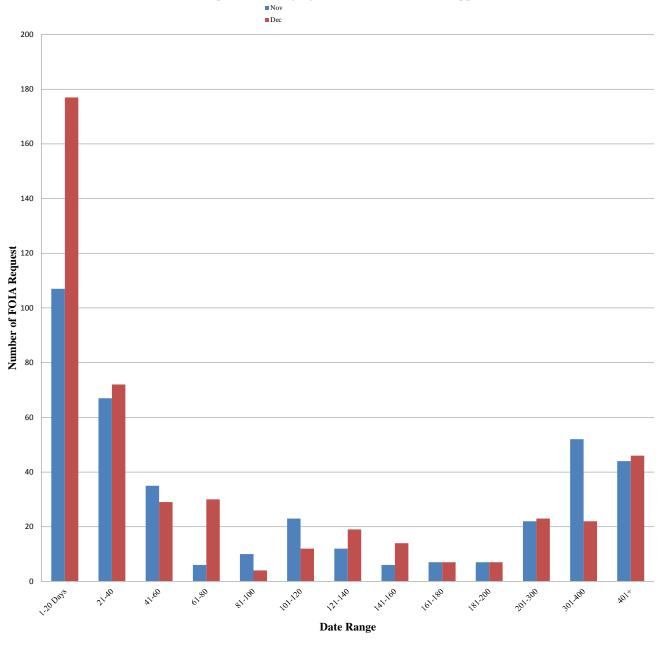
■Received ■Processed



Composite DHS Monthly Production Rates - Appeals

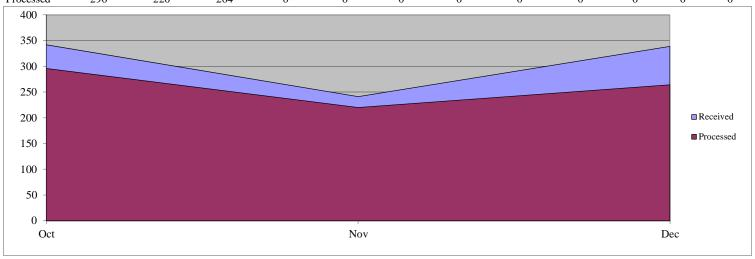


Composite Pending Age of DHS Administrative Appeals

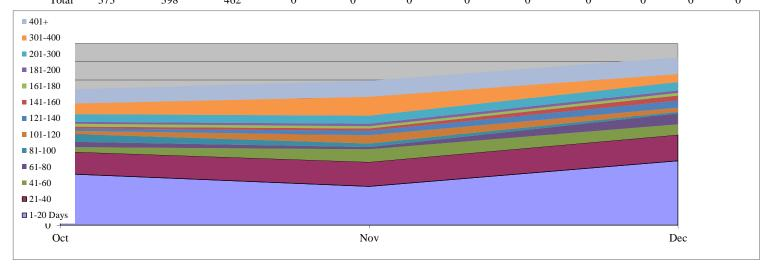


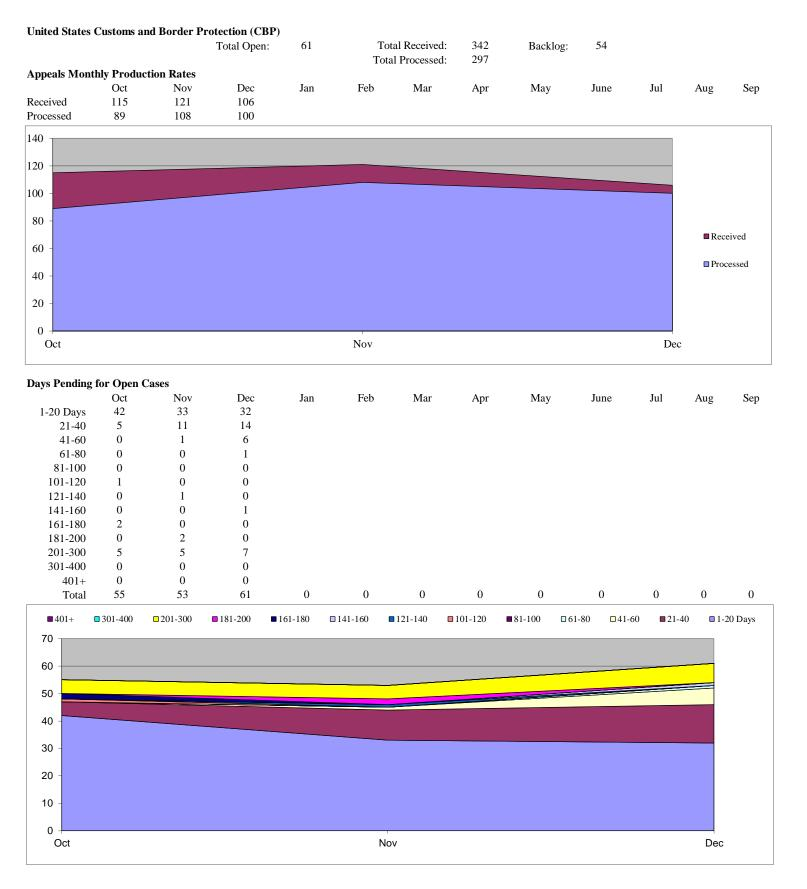
Composite Department of Homeland Security (DHS) - Administrative Appeals

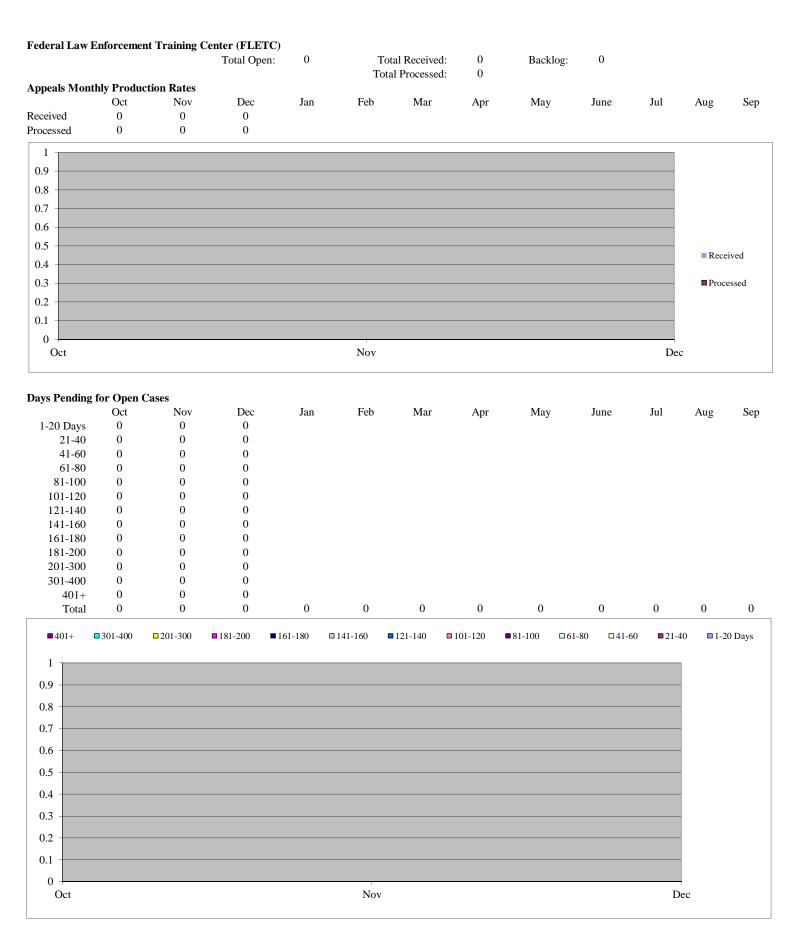
Appeals Monthly Production Rates			Total Received		922	Total Processed		780				
	Oct	Nov	Dec	Jan	Feb	Mar	Apr	May	June	Jul	Aug	Sep
Received	342	241	339	0	0	0	0	0	0	0	0	0
Processed	296	220	264	0	0	0	0	0	0	0	0	0

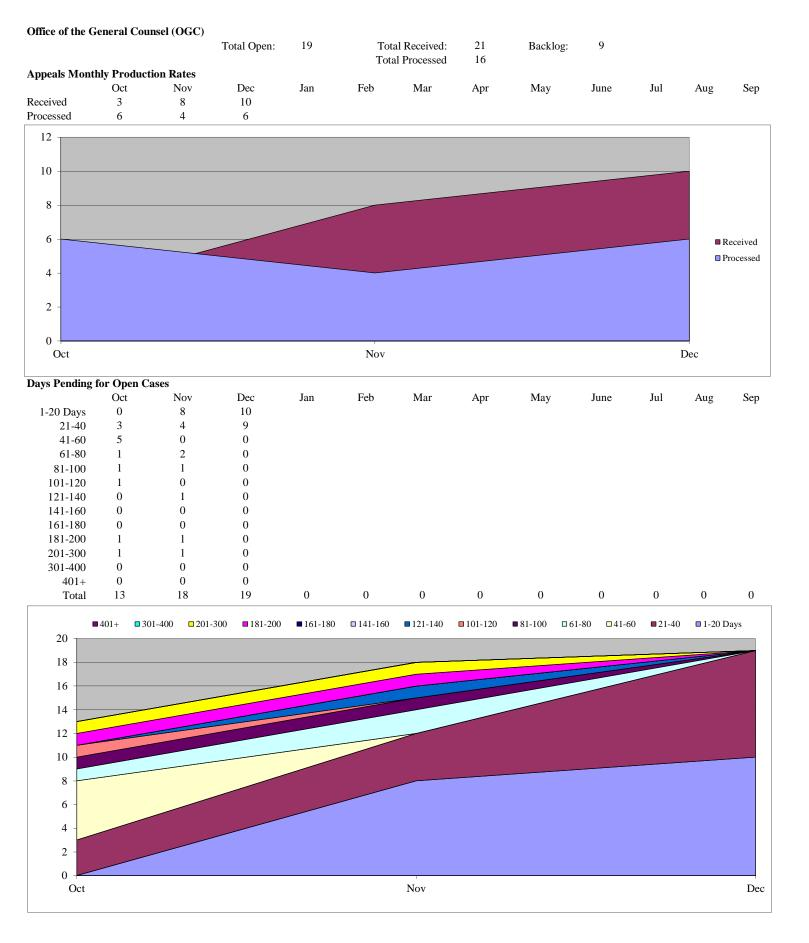


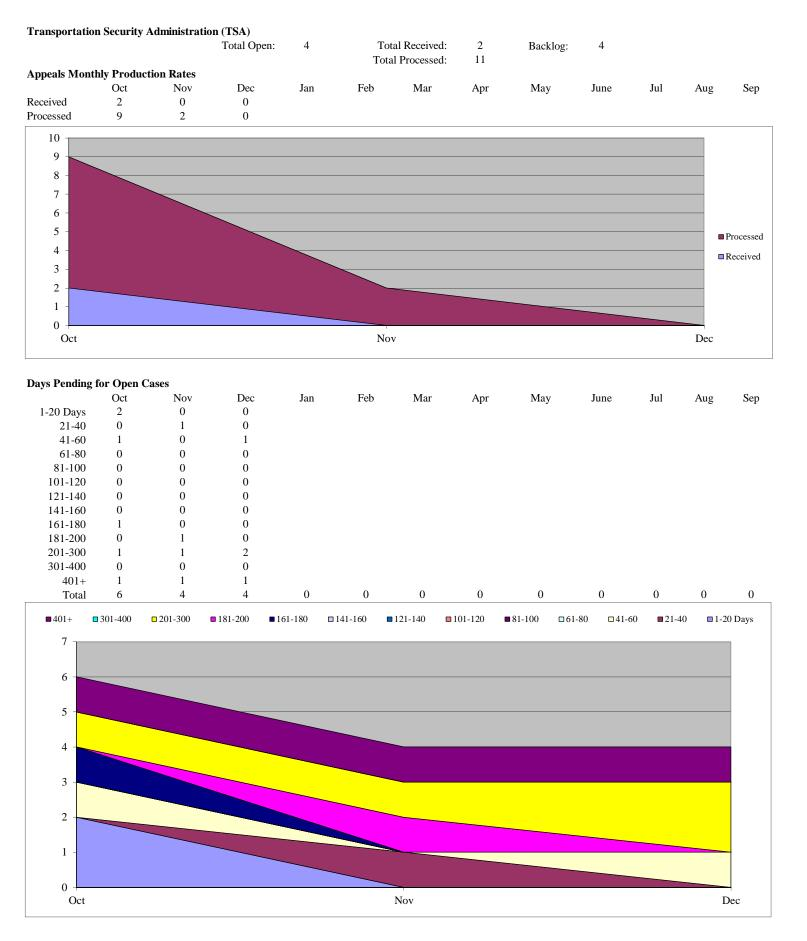
Days Pending for Open Appeals Dec Feb Mar May Jan Apr June Jul Sep Oct Aug 1-20 Days 21-40 41-60 61-80 81-100 101-120 121-140 141-160 161-180 181-200 201-300 301-400 401+ Total











Nov

Dec

5

0 L Oct

