

Department of Homeland Security Freedom of Information Act Monthly Report March 2015

Department of Homeland Security

Freedom of Information Act Monthly Report FY 2015

FOIA Requests

Received this month 29,493
Processed this month 30,277
Total Received this FY 137,130
Total Processed this FY 135,183
Proactive Releases (Pgs) 32,375

Comparison of Numbers of Requests from FY 2014 and Current Monthly Report – Requests Received, and Processed

	Number of Rec	uests Received	Number of Rec	quests Processed
Component	Received During Fiscal Year from FY 2014 Annual Report	Received During Fiscal Year from Current Monthly Reports	Processed During Fiscal Year from FY 2014 Annual Report	Processed During Fiscal Year from Current Monthly Reports
CBP	47,261	25,149	51,056	24,843
CRCL	80	18	74	17
FEMA	772	331	508	275
FLETC	103	59	99	51
I&A	244	107	255	65
ICE	85,081	22,207	33,644	30,108
NPPD	7,775	5,285	5,581	6,467
OIG	177	135	166	98
OPS	59	43	59	41
PRIV	874	303	666	265
S&T	68	41	68	28
TSA	859	219	491	171
USCG	3,203	1,204	2,620	491
USCIS	143,794	81,350	141,700	71,716
USSS	1,061	679	1,047	547
AGENCY OVERALL	291,413	137,130	238,034	135,183

Comparison of Backlogged Requests from FY 2014 Annual Report and Current Monthly Reports

Component	Number of Backlogged Requests as of End FY 2014	Number of Backlogged Requests from Current Monthly Reports	Percent Change
CBP	34,307	34,620	INCREASE 1%
CRCL	3	10	INCREASE 233%
FEMA	709	843	INCREASE 19%
FLETC	1	8	INCREASE 700%
I&A	22	14	DECREASE 36%
ICE	56,863	45,767	DECREASE 20%
NPPD	2,245	2,157	DECREASE 4%
OIG	48	78	INCREASE 63%
OPS	0	0	NO CHANGE 0%
PRIV	64	115	INCREASE 80%
S&T	1	6	INCREASE 500%
TSA	924	960	INCREASE 4%
USCG	1,261	1,747	INCREASE 39%
USCIS	5,026	12,296	INCREASE 145%
USSS	539	775	INCREASE 44%
AGENCY OVERALL	102,133	99,396	DECREASE 3%

FOIA Appeals

Received this month 400
Processed this month 359
Total Received this FY 1,961
Total Processed this FY 1,800

$Comparison \ of \ Numbers \ of \ Administrative \ Appeals \ from \ FY\ 2014 \ and \ Current \ Monthly \ Reports-Appeals \ Received, and \ Processed$

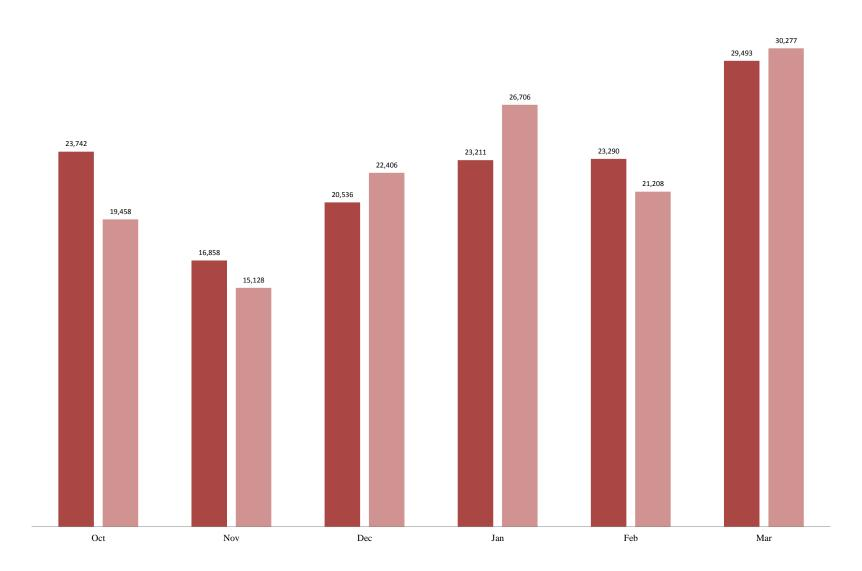
	Number of Ap	peals Received	Number of Ap	peals Processed
Component	Received During Fiscal Year from FY 2014 Annual Report	Received During Fiscal Year from Current Monthly Reports	Processed During Fiscal Year from FY 2014 Annual Report	Processed During Fiscal Year from Current Monthly Reports
СВР	1004	695	991	641
FEMA	16	9	17	7
FLETC	2	0	4	0
ICE	477	255	339	140
OGC	93	49	101	37
OIG	16	8	25	27
TSA	35	6	36	11
USCG	32	16	28	15
USCIS	1,926	899	1,919	908
USSS	33	24	30	14
AGENCY OVERALL	3,634	1,961	3,490	1,800

Comparison of Backlogged Administrative Appeals from FY 2014 and Current Monthly Reports

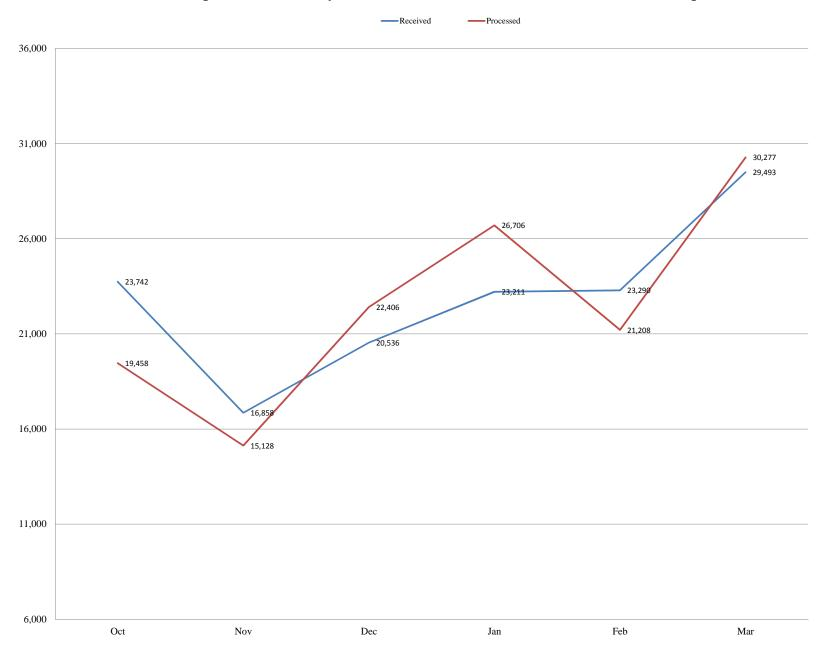
Component	Number of Backlogged Appeals as of End of FY 2014	Number of Backlogged Appeals from Current Monthly Reports	Percent Change
CBP	8	20	INCREASE 150%
FEMA	30	35	INCREASE 17%
FLETC	0	0	NO CHANGE 0%
ICE	43	25	DECREASE 42%
OGC	11	7	DECREASE 36%
OIG	17	0	DECREASE 100%
TSA	12	7	DECREASE 42%
USCG	33	32	DECREASE 3%
USCIS	2	4	INCREASE 100%
USSS	4	1	DECREASE 75%
AGENCY OVERALL	160	131	DECREASE 18%

Composite DHS Monthly Production Rate of Received and Processed FOIA Requests

■ Received ■ Processed

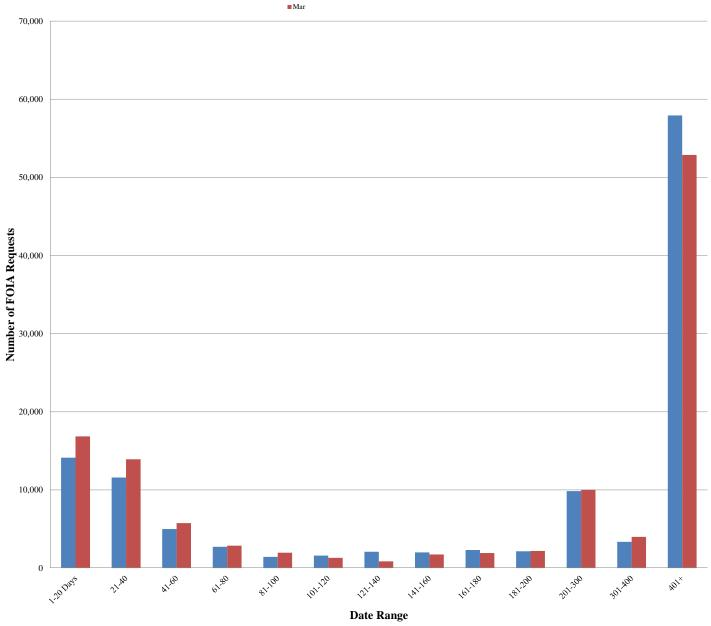


Composite DHS Monthly Production Rates of Received and Processed FOIA Requests



Composite Pending Age of DHS Requests FOIA Requests





10 Oldest as Reported in FOIA Annual Report FY 2014

Red= Cases that are still open

Green= Cases closed in the last reporting period

No Fill=Indicates that the case wasa closed in previous month or earlier

Pending Requests – Ten Oldest Pending Perfected Requests

Component	Sub-Row Heading	10th	9th	8th	7th	6th	5th	4th	3rd	2nd	Oldest Request
Сотронен	Date of Receipt	2012-11-08	2012-11-08	2012-11-08	2012-11-08	2012-11-07	2012-11-07	2012-11-07	2012-11-06	2012-10-23	2012-10-09
CBP	Number of Days										
	Pending	482	482	482	482	482	483	483	484	494	504
	Date of Receipt	N/A	2012-09-29	2012-09-24	2012-09-24	2012-09-03	8/25/2014	8/25/2014	2014-07-30	2014-05-19	2014-03-24
CRCL	Number of Days Pending	0	1	4	4	19	26	26	44	96	136
	Date of Receipt	2012-03-09	2012-03-05	2012-03-05	2012-02-27	2012-02-08	2012-02-06	2011-11-28	2011-01-03	2010-09-10	2007-09-07
FEMA	Number of Days										
	Pending	644	648	648	653	665	667	715	944	1,020	1,761
	Date of Receipt	N/A	N/A	N/A	2014-09-24	2014-09-24	2014-09-11	2014-09-11	2014-09-11	2014-09-09	2014-08-22
FLETC	Number of Days	0	0	0	1	1	13	13	13	15	27
	Pending										
TO .	Date of Receipt	2014-05-15	2014-04-29	2014-04-10	2014-01-20	2013-10-22	2013-10-18	2013-09-27	2013-08-01	2013-07-22	2013-02-12
I&A	Number of Days	100	111	124	182	244	246	260	300	308	420
	Pending Date of Receipt	2013-06-24	2013-06-24	2013-05-21	2013-04-30	2013-04-17	2013-04-10	2012-11-15	2012-11-15	2012-11-04	2012-10-10
ICE	Number of Days	2013-00-24	2013-06-24	2015-05-21	2013-04-30	2013-04-17	2013-04-10	2012-11-13	2012-11-13	2012-11-04	2012-10-10
ICL	Pending	327	327	350	365	374	379	478	478	485	503
	Date of Receipt	2014-01-15	2014-01-15	2014-01-15	2014-01-15	2014-01-15	2014-01-15	2014-01-07	2014-01-06	2014-01-06	2014-01-06
NPPD	Number of Days	185	185	185	185	185	185	191	192	192	192
	Pending										
	Date of Receipt	2013-08-30	2013-08-06	2013-08-06	2013-06-17	2013-06-13	2013-05-20	2013-03-13	2013-03-01	2013-02-28	2013-02-01
OIG	Number of Days Pending	280	297	297	332	334	351	399	407	408	526
	Date of Receipt	N/A									
OPS	Number of Days										
	Pending	0	0	0	0	0	0	0	0	0	0
	Date of Receipt	2013-11-13	2013-10-24	2013-10-21	2013-10-17	2013-10-17	2013-09-25	2013-09-03	2013-08-26	2013-08-26	2013-07-08
PRIV	Number of Days	220	233	236	238	238	242	258	263	263	298
	Pending										
0.075	Date of Receipt	N/A	2014-07-18								
S&T	Number of Days Pending	0	0	0	0	0	0	0	0	0	52
	Date of Receipt	2010-08-26	2010-06-24	2010-06-14	2010-04-10	2010-03-30	2010-03-22	2010-02-25	2010-01-29	2010-01-05	2009-11-23
TSA	Number of Days										
	Pending	1,030	1,074	1,082	1,133	1,135	1,141	1,158	1,172	1,189	1,217
	Date of Receipt	2010-06-11	2010-05-26	2010-05-17	2010-05-07	2010-04-27	2010-04-05	2010-03-30	2010-02-24	2010-02-22	2009-11-25
USCG	Number of Days	1091	1102	1109	1115	1123	1139	1143	1167	1169	1223
	Pending										
	Date of Receipt	2014-01-31	2014-01-29	2014-01-24	2014-01-24	2014-01-23	2014-01-22	2014-01-21	2014-01-06	2013-12-04	2013-11-21
USCIS	Number of Days	173	175	178	178	179	180	181	184	215	223
	Pending Data of Pagaint										
USSS	Date of Receipt	2009-06-15	2009-01-30	2009-01-14	2008-10-08	2008-02-05	2008-01-29	2007-11-26	2007-10-18	2007-01-09	2006-12-01
USSS	Number of Days Pending	1,336	1,430	1,440	1,505	1,677	1,682	1,725	1,750	1,946	1,970
ACENCY	Date of Receipt	2009-01-30	2009-01-14	2008-10-08	2008-02-05	2008-01-29	2007-11-26	2007-10-18	2007-09-07	2007-01-09	2006-12-01
AGENCY OVERALL	Number of Days	1,430	1,440	1,505	1,677	1,682	1,725	1,750	1,761	1,946	1,970
	Pending										

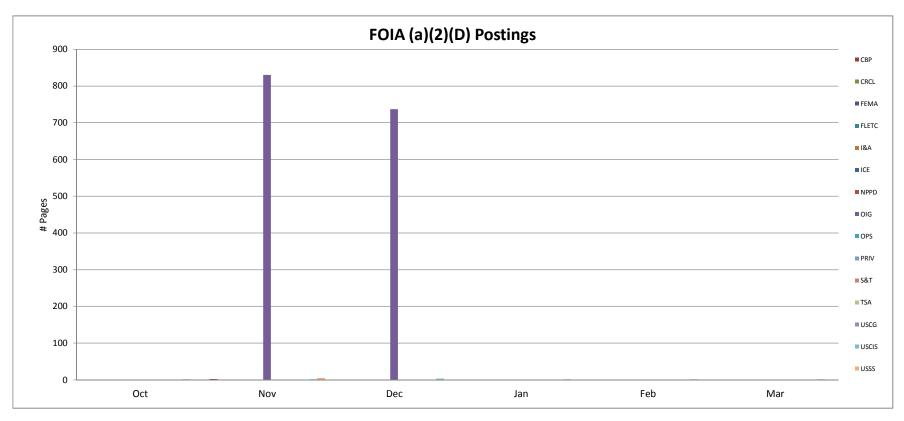
The data contained in this report is draft and posted publicly as a matter of administrative discretion

Ten Oldest Pending Administrative Appeals

Component	Sub-Row Heading	10th	9th	8th	7th	6th	5th	4th	3rd	2nd	Oldest Appeal
	Date of Receipt	2014-09-12	2014-09-12	2014-06-05	2014-03-07	2014-03-07	2013-12-23	2013-12-16	2013-12-16	2013-12-12	2013-12-03
CBP	Number of Days Pending	13	13	84	148	148	202	207	207	209	216
	Date of Receipt	2012-10-12	2012-07-24	2012-03-06	2011-10-28	2011-10-22	2010-10-11	2010-04-12	2009-08-31	2009-06-25	2009-02-26
FEMA	Number of Days Pending	501	557	655	742	758	1007	1134	1282	1328	1412
	Date of Receipt	N/A									
FLETC	Number of Days Pending	0	0	0	0	0	0	0	0	0	0
	Date of Receipt	2013-04-11	2013-04-11	2013-04-10	2013-03-27	2013-03-13	2013-03-13	2013-02-20	2013-02-20	2013-01-14	2013-01-02
ICE	Number of Days Pending	371	371	372	382	392	392	407	407	432	440
	Date of Receipt	2014-08-27	2014-08-22	2014-08-22	2014-08-08	2014-07-25	2014-06-24	2014-06-03	2014-04-29	2014-02-18	2013-10-27
OGC	Number of Days Pending	24	27	27	37	47	69	84	108	258	235
	Date of Receipt	2013-07-25	2013-06-24	2012-12-17	2012-09-06	2012-06-06	2012-07-03	2010-11-10	2010-09-15	2009-01-14	2008-11-14
OIG	Number of Days Pending	305	327	457	526	548	571	986	1025	1440	1480
	Date of Receipt	2014-06-25	2014-04-28	2014-04-28	2014-04-23	2014-02-27	2014-02-04	2014-01-09	2013-11-27	2013-10-23	2012-11-15
TSA	Number of Days Pending	72	112	115	157	159	171	189	220	243	475
	Date of Receipt	2013-07-02	2013-06-18	2013-06-12	2013-05-06	2013-04-04	2013-03-15	2013-02-18	2013-01-30	2012-08-02	2009-03-10
USCG	Number of Days Pending	321	331	335	361	383	397	416	428	550	1404
	Date of Receipt	2014-09-15	2014-09-15	2014-09-10	2014-09-10	2014-09-10	2014-09-10	2014-09-10	2014-09-10	2014-08-08	2014-07-18
USCIS	Number of Days Pending	12	12	15	15	15	15	15	15	38	53
	Date of Receipt	N/A	N/A	N/A	N/A	N/A	2014-09-05	2014-08-27	2014-08-13	2014-08-08	2014-06-24
USSS	Number of Days Pending	0	0	0	0	0	17	23	33	38	68
AGENCY	Date of Receipt	2010-11-10	2010-10-11	2010-09-15	2010-04-12	2009-08-31	2009-06-25	2009-03-10	2009-02-26	2009-01-14	2008-11-14
OVERALL	Number of Days Pending	986	1,007	1,025	1,134	1,282	1,328	1,404	1,412	1,440	1,480

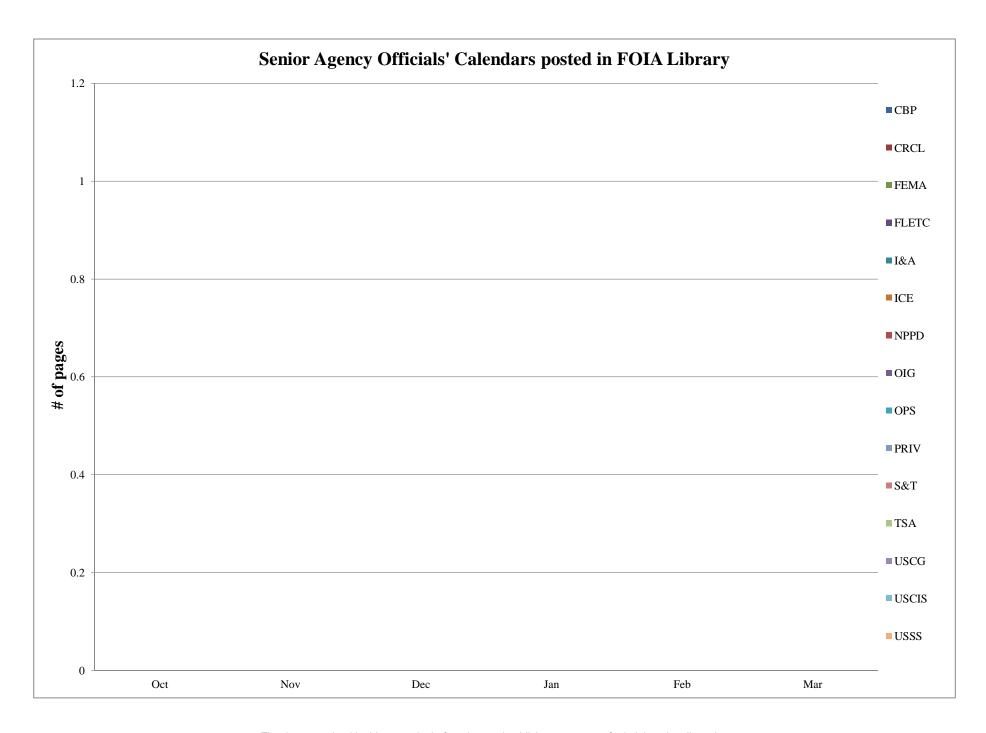
FOIA (a)(2)(D) Postings (pgs)

Component	Oct	Nov	Dec	Jan	Feb	Mar	Apr	May	Jun	Jul	Aug	Sep
CBP		2										
CRCL												
FEMA												
FLETC												
I&A												
ICE												
NPPD												
OIG		830	737									
OPS												
PRIV												
S&T												
TSA												
USCG												
USCIS	2	2	3	2	2	2						
USSS	-	4			-							
AGENCY OVERALL	2	838	740	2	2	2	0	0	0	0	0	0

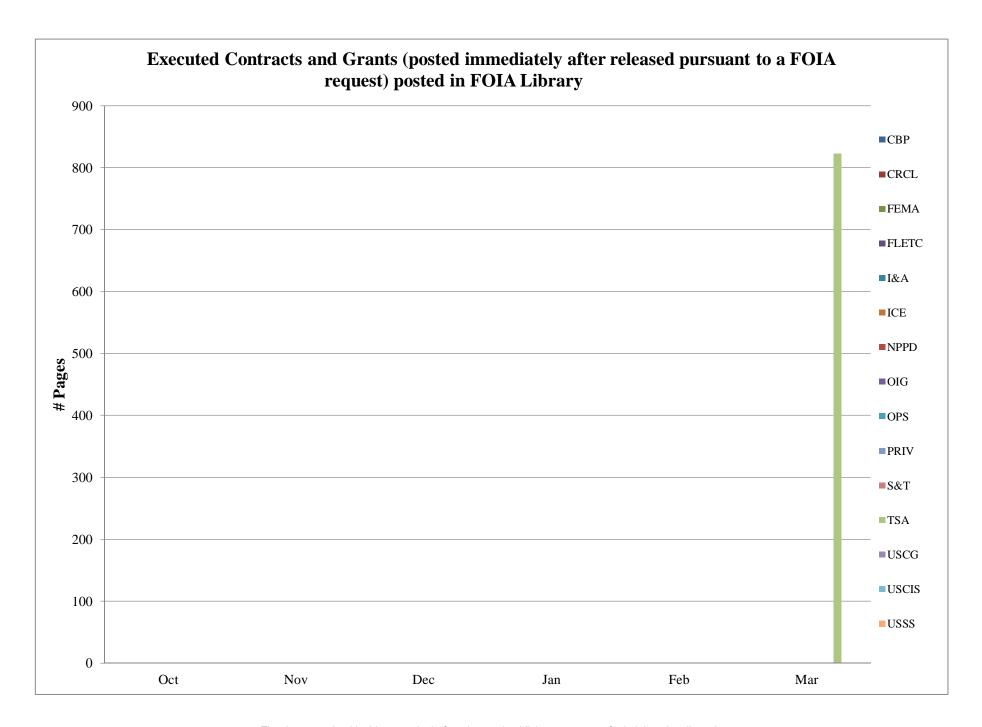


Component	Date Posted	Pages	Document
USCIS	10/6/2014	1	Average Processing Times NRC-Track 1,2,3 and SIG - Track 1 and 2
USCIS	10/6/2014	1	Average Processing Times NRC-Track 1,2,3 and SIG - Track 1 and 2
USSS	10/1/2014	20	20130322 - Part 20
USSS	10/30/2014	309	20130322 - Part 21
CBP	11/18/2014	2	CBP-2014-033829
USCIS	11/5/2014	1	Average Processing Times NRC-Track 1,2,3 and SIG - Track 1 and 2
USCIS	11/17/2014	1	Average Processing Times NRC-Track 1,2,3 and SIG - Track 1 and 2
OIG	11/3/2014	830	2009-160
USSS	11/14/2014	4	20130322 - Part 22
USCIS	12/1/2014	1	Average Processing Times NRC-Track 1,2,3 and SIG - Track 1 and 2
USCIS	12/15/2014	1	Average Processing Times NRC-Track 1,2,3 and SIG - Track 1 and 2
USCIS	12/29/2014	1	Average Processing Times NRC-Track 1,2,3 and SIG - Track 1 and 2
OIG	11/21/2014	12	2014-142, 2015-20
OIG	11/21/2014	13	2014-39, 2014-89, 2014-141
OIG	11/21/2014	712	3013-160, 2014-176, 2015-14
USCIS	1/12/2015	1	Average Processing Times NRC-Track 1,2,3 and SIG - Track 1 and 2
USCIS	1/26/2015	1	Average Processing Times NRC-Track 1,2,3 and SIG - Track 1 and 2
USCIS	2/9/2015	1	Average Processing Times NRC-Track 1,2,3 and SIG - Track 1 and 2
USCIS	2/23/2015	1	Average Processing Times NRC-Track 1,2,3 and SIG - Track 1 and 2
USCIS	3/9/2015	1	Average Processing Times NRC-Track 1,2,3 and SIG - Track 1 and 2
USCIS	3/14/2015	1	Average Processing Times NRC-Track 1,2,3 and SIG - Track 1 and 2

Proactive	e Disclosui	res Posting	s (pgs) - S	Senior A	gency (Officials'	Calenda	rs poste	d in FO	IA Libra	ıry	
Component	Oct	Nov	Dec	Jan	Feb	Mar	Apr	May	Jun	Jul	Aug	Sep
СВР												
CRCL												
FEMA												
FLETC												
I&A												
ICE												
NPPD												
OIG												
OPS												
PRIV												
S&T												
TSA												
USCG												
USCIS												
USSS												
AGENCY OVERALL	0	0	0	0	0	0	0	0	0	0	0	0

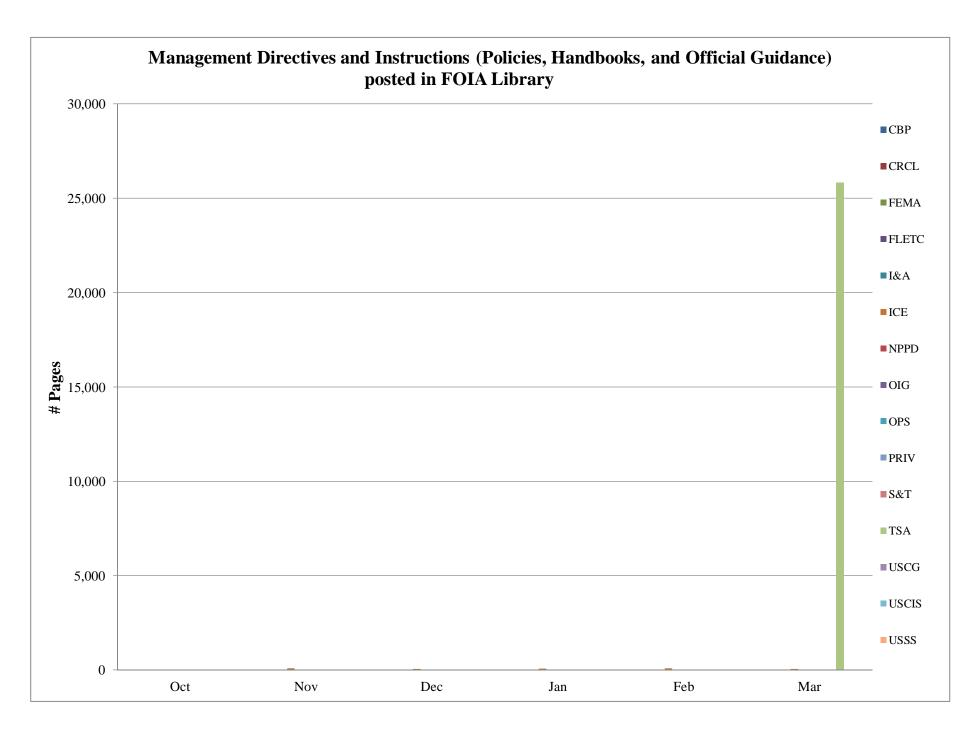


Proacti		ures Postir								Library	,	
Component	Oct	Nov	Dec	Jan	Feb	Mar	Apr	May	Jun	Jul	Aug	Sep
СВР												
CRCL												
FEMA												
FLETC												
I&A												
ICE												
NPPD												
OIG												
OPS												
PRIV												
S&T												
TSA						823						
USCG												
USCIS												
USSS												
AGENCY OVERALL	0	0	0	0	0	823	0	0	0	0	0	0

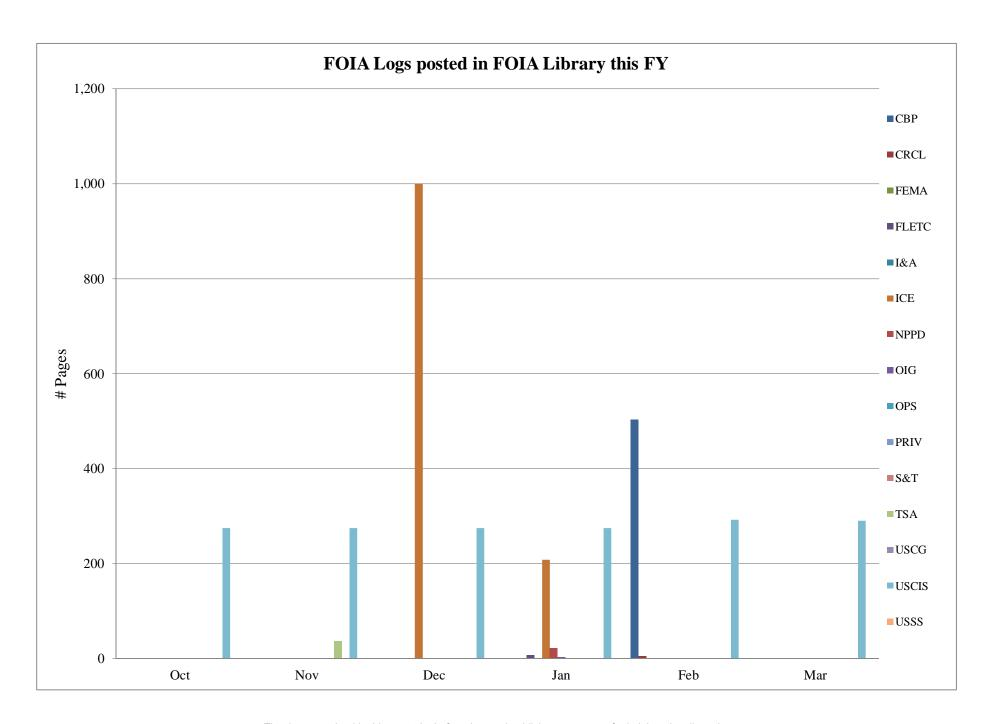


Proactive Disclosures Postings (pgs) - Management Directives and Instructions posted in FOIA Library (Policies, Handbooks, Official Guidance and Correspondence Records)

Component	Oct	Nov	Dec	Jan	Feb	Mar	Apr	May	Jun	Jul	Aug	Sep
СВР												
CRCL												
FEMA												
FLETC												
I&A												
ICE		83	63	76	84	58						
NPPD												
OIG				1								
OPS												
PRIV												
S&T												
TSA						25,805						
USCG												
USCIS												
USSS												
AGENCY OVERALL	0	83	63	77	84	25,863	0	0	0	0	0	0



		FOIA Lo	gs poste	d in FC	IA Lib	rary this	s FY (P	ages)				
Component	Oct	Nov	Dec	Jan	Feb	Mar	Apr	May	Jun	Jul	Aug	Sep
СВР					503							
CRCL					5							
FEMA												
FLETC				7								
I&A												
ICE			1,000	208								
NPPD				22								
OIG				3								
OPS												
PRIV												
S&T												
TSA		37										
USCG												
USCIS	275	275	275	275	292	290						
USSS												
AGENCY OVERALL	275	312	1,275	515	800	290	0	0	0	0	0	0



Component	Date Posted	Pages	Document					
USCIS	10/21/2014	275	USCIS FOIA Logs - September 2014					
USCIS	11/26/2014	275	USCIS FOIA Logs - October 2014					
ICE	11/5/2014	25	2014 Sherburne County Jail, Elk River, MN, July 22-24, 2014					
ICE	11/5/2014	58	ecure Communities Nationwide Interoperability Statistics- FY 2014					
USCIS	12/31/2014	275	USCIS FOIA Logs - November 2014					
ICE	12/1/2014	2	2014 Saint Clair County Jail Closeout Report November 4-6, 2014					
ICE	12/1/2014	58	Secure Communities Nationwide Interoperability Statistics- YTD FY 2015					
ICE	12/22/2014	1	14 Lincoln County Detention Center Closeout Report December 2-4, 2014					
ICE	12/2/2014	2	2014 Albany County Correctional Facility Closeout Report November 18-20, 2014					
ICE	12/30/2014	1000	ICE FOIA Logs - November 2013 - March 2014					
TSA	11/14/2014	37	FY2014 FOIA Logs					
NPPD	1/15/2015	22	FY2014 FOIA Logs					
USCIS	1/30/2014	275	USCIS FOIA Logs - December 2014					
FLETC	1/23/2015	7	FLETC FOIA Logs - January 2014-December 2014					
ICE	1/23/2015	41	2014 Lincoln County Detention Center, Troy, MO, December 2-4, 2014					
ICE	1/23/2015	35	2014 Saint Clair County Jail, Port Huron, MI, November 4-6, 2014					
ICE	1/27/2015	208	FOIA Logs - April 2014-September 2014					

OIG	1/12/2015	1	Congressional Correspondence Logs				
OIG	1/12/2015	3	A Logs - October 2014-December 2014				
CRCL	2/2/2015	5	A Logs - FY14				
CBP	2/27/2015	503	IA Logs - October 2014 - January 2015				
USCIS	2/27/2015	292	A Logs - January 2015				
ICE	2/24/2015	58	Secure Communities Nationwide Interoperability Statistics- FY 15				
ICE	2/11/2015	26	2014 Albany County Correctional Facility, Albany, NY, November 18-20, 2014				
USCIS	3/27/2015	292	FOIA Logs - February 2015				
ICE	3/19/2015	58	Secure Communities Nationwide Interoperability Statistics- FY 15				
TSA	3/26/2015	16	Accenture Award - DTSA20-03-C-00546				
TSA	3/26/2015	81	Computer Science Corporation Award - HSTS03-09-J-CIO632				

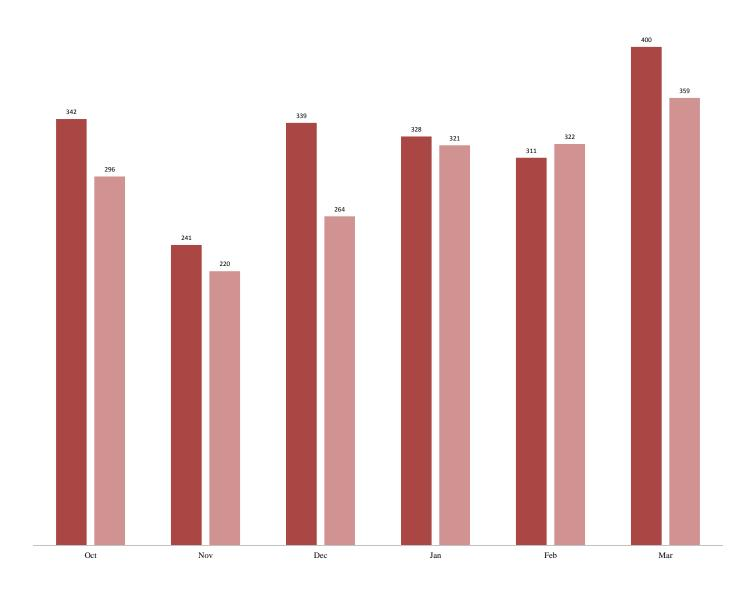
TSA	3/26/2015	126	Lockeed Martin Award - HSTS04-09-D-ST2234
TSA	3/26/2015	120	Quasars, Inc Award - HSTS04-10-D-CT7007
TSA	3/26/2015	68	Siemens Government Services, Inc Award - HSTS04-09-C-CT3173
TSA	3/26/2015	47	Lockheed Martin Order - HSTS01-10-J-OOP112
TSA	3/26/2015	271	Lockheed Martin - HSTS01-11-J-OOP015
TSA	3/26/2015	94	Lockheed Martin Award - HSTS01-12-J-OTT004
TSA	3/26/2015	25,805	TSA Claims Data for 2002 through 2014

Composite Department of Homeland Security (DHS)

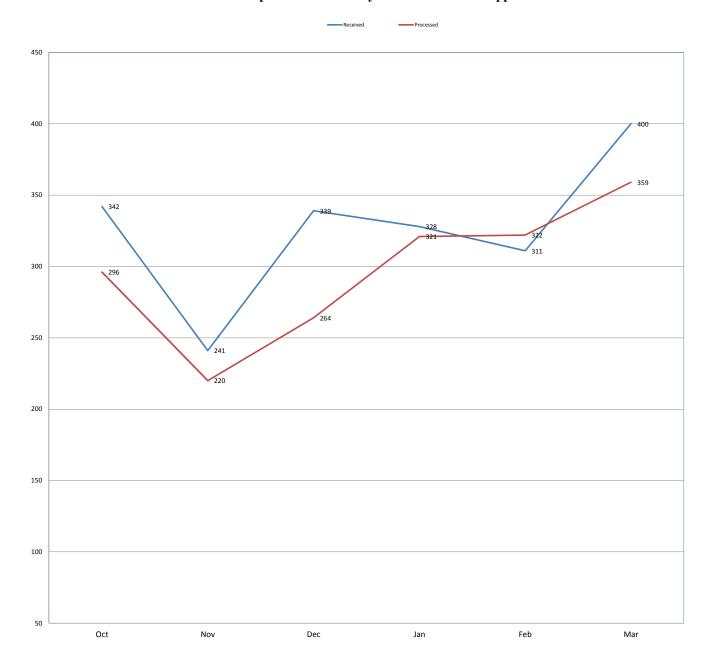
Monthly Proc Received Processed	Oct 23,742 19,458	Nov 16,858 15,128	Dec 20,536 22,406	Jan 23,211 26,706	Feb 23,290 21,208	Mar 29,493 30,277	Apr 0 0	May 0 0	y June 0 0	Jul 0 0	Aug 0 0	Sep 0 0	
35,000													
30,000													
25,000													
20,000											□Rece	eived	
15,000 -											■Proc	essed	
10.000													
10,000 -													
5,000 -													
0 + Oct		Nov		Dec			an		Feb		Mar		
Days Pending	for Open Case		Dec	T	E-1	Mon	A	M	T	T1	A	G	
1-20 Days	Oct 13,057	Nov 11,175	Dec 14,401	Jan 12,649	Feb 14,117	Mar 16,844	Apr 0	May 0	y June 0	Jul 0	Aug 0	Sep 0	
21-40	9,868	11,244	9,842	9,792	11,586	13,930	0	0	0	0	0	0	
41-60	4,180	5,694	6,077	5,796	4,989	5,742	0	0	0	0	0	0	
61-80	2,969	2,992	2,841	2,408	2,719	2,864	0	0	0	0	0	0	
81-100	3,062	2,843	2,879	2,079	1,429	1,971	0	0	0	0	0	0	
101-120	3,056	3,122	2,410	2,210	1,601	1,301	0	0	0	0	0	0	
121-140	3,161	2,541	2,471	2,193	2,078	855	0	0	0	0	0	0	
141-160	2,563	2,611	2,269	2,410	2,011	1,744	0	0	0	0	0	0	
161-180	58,201	2,397	2,514	2,207	2,301	1,931	0	0	0	0	0	0	
181-200	1,968	58,440	2,417	2,444	2,136	2,177	0	0	0	0	0	0	
201-300	5,876	7,115	64,336	9,077	9,841	10,014	0	0	0	0	0	0	
301-400	7,267	5,548	3,253	3,084	3,363	3,986	0	0	0	0	0	0	
401+	6,379	7,841	9,178	62,750	57,934	52,881	0	0	0	0	0	0	
Total	121,607	123,563	124,888	119,099	116,105	116,240	0	0	0	0	0	0	
■4(01+ 301-400	□ 201-300	■ 181-200	■161-180	□ 141-160	■ 121-140	■ 101-120	■ 81-100	□61-80 □41	-60 ■ 21-40	■ 1-20 Da	ays	
140,000 —													
120,000													
100,000													
80,000 -													
60,000 -													
40,000													
20,000													
0 —		NT		P			Ior		Dal.		M		
Oct	Oct Nov			De	ec		Jan		Feb		Mar		

Composite DHS Monthly Production Rated - Appeals

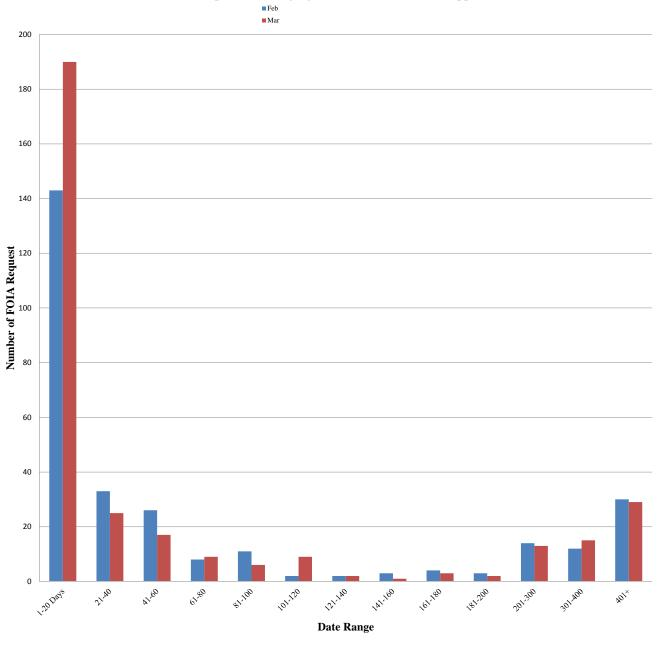
■ Received ■ Processed



Composite DHS Monthly Production Rates - Appeals

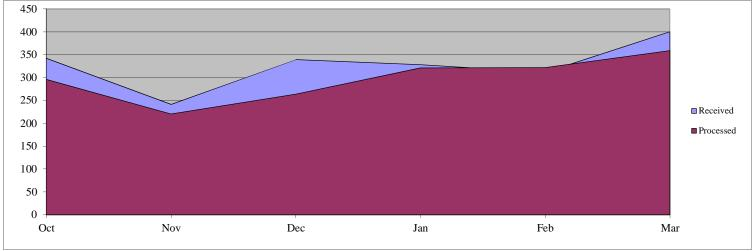


Composite Pending Age of DHS Administrative Appeals

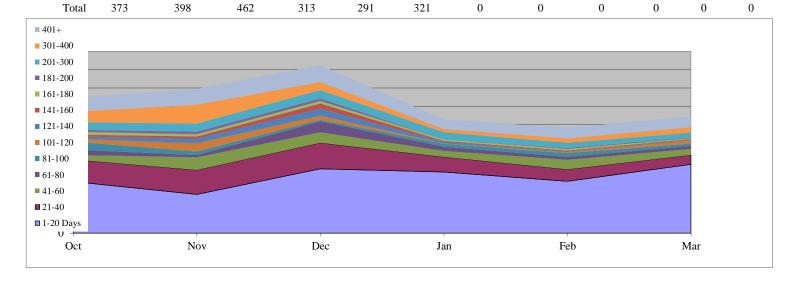


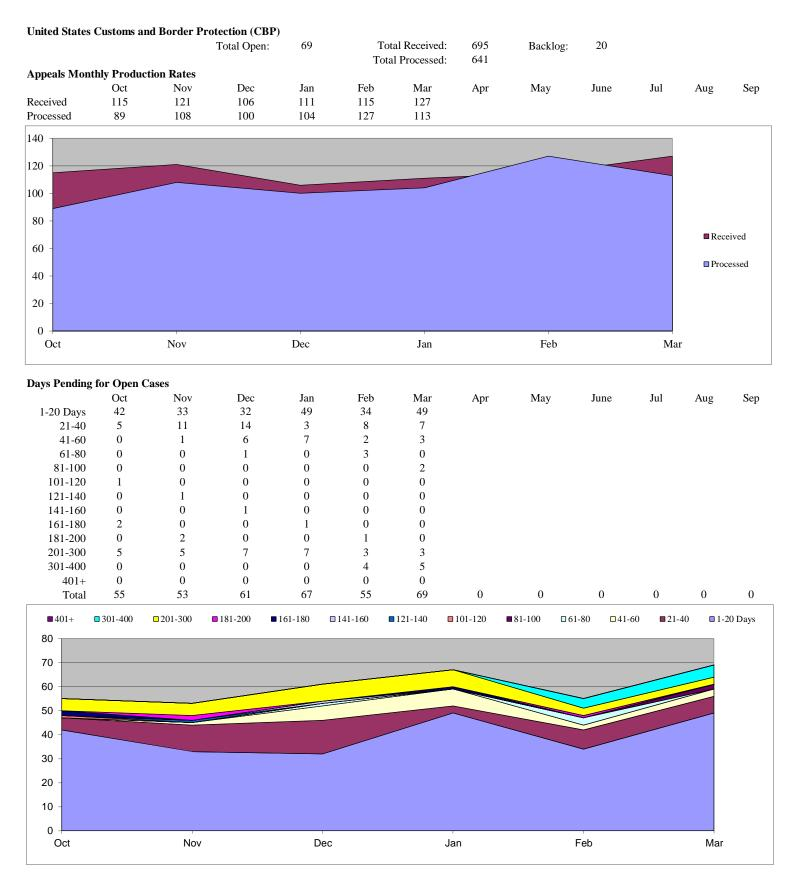
Composite Department of Homeland Security (DHS) - Administrative Appeals

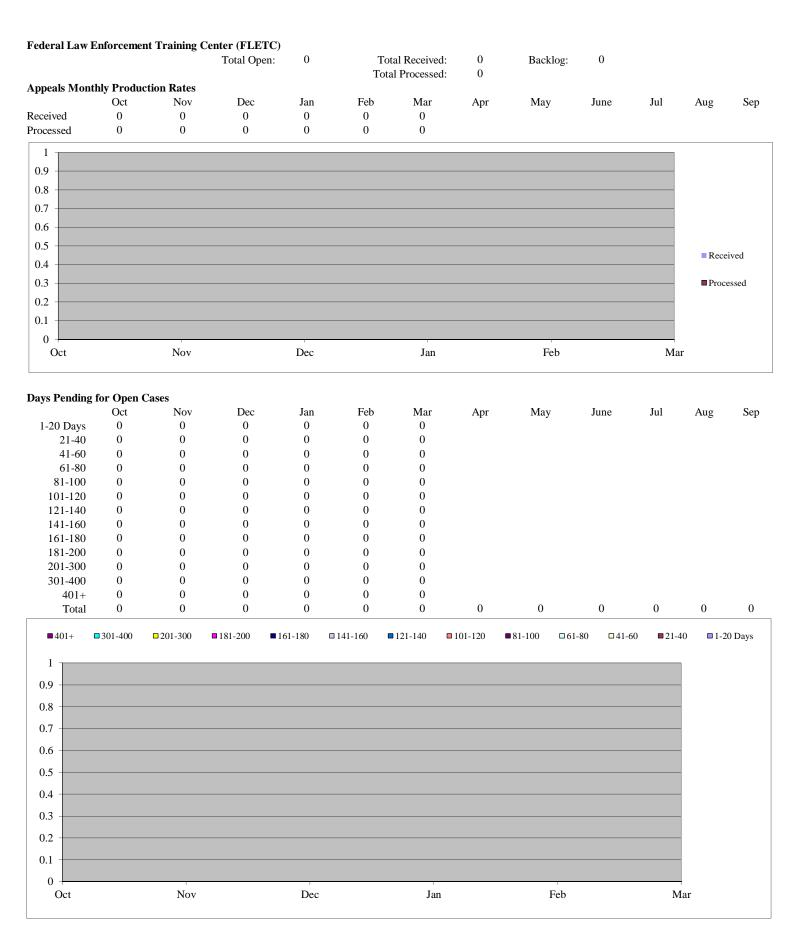
Appeals Monthly Production Rates			Total Received		1,961	Total Processed		1,782				
	Oct	Nov	Dec	Jan	Feb	Mar	Apr	May	June	Jul	Aug	Sep
Received	342	241	339	328	311	400	0	0	0	0	0	0
Processed	296	220	264	321	322	359	0	0	0	0	0	0



Days Pending for Open Appeals Dec Feb Mar Oct Jan May June Jul Sep Apr Aug 1-20 Days 21-40 41-60 61-80 81-100 101-120 121-140 141-160 161-180 181-200 201-300 301-400 401+







inigi ation a	nd Customs 1	Emor cemen	Total Ope	en: 89		Total Receive			acklog:	25			
peals Montl	hly Production												
	Oct	Nov	Dec	Jan	Feb	Mar	Apr	M	lay	June	Jul	Aug	Se
ceived	15	12	44	56	46	82							
cessed	6	0	12	3	55	64							
)													
, 📗													
)													
												■Rec	ceived
												□ Pro	cesse
-													
Oct		Nov		Dec		Ja	an		Feb			Mar	
OCI		NOV		Dec		J	111		1.60			Iviai	
s Pending	for Open Ca	ses											
	Oct	Nov	Dec	Jan	Feb	Mar	Apr	M	lay	June	Jul	Aug	S
-20 Days	21	12	43	52	42	64							
21-40	29	15	18	14	15	6							
41-60	0	29	15	8	9	8							
61-80	10	1	28	5	4	4							
81-100	17	5	1	2	5	3							
101-120	4	18	8	0	1	3							
121-140	5	9	15	0	1	1							
141-160	5	5	11	0	0	0							
161-180	0	6	6	0	0	0							
181-200	0	0	6	0	0	0							
201-300	2	1	1	0	0	0							
301-400	19	45	13	0	0	0							
401+	8	13	15	0	0	0	0		0	0	0	0	
Total	120	159	180	81	77	89	0		0	0	0	0	-
											** **		
401 +	■ 301-400	□ 201-300	■ 181-200	■ 161-180	□ 141-160	121-140	■ 101-120	■ 81-100	□ 61-80	41-60	■ 21-40	■ 1-20 Days	
200													
180													
160					_								
140													
120													
100 -													
80													
60													
40													
40 -													
40 - 20 -													

Jan

Feb

Mar

Dec

Oct

Nov

Jan

Feb

Mar

Dec

0 L Oct

Nov

